

IZA DP No. 10296

A Snapshot on the Quality of Seven Home Visit Parenting Programs in Latin America and the Caribbean

Jane Leer Florencia Lopez Boo Ana Perez Expósito Christine Powell

October 2016

Forschungsinstitut zur Zukunft der Arbeit Institute for the Study of Labor

A Snapshot on the Quality of Seven Home Visit Parenting Programs in Latin America and the Caribbean

Jane Leer

Inter-American Development Bank

Florencia Lopez Boo

Inter-American Development Bank and IZA

Ana Perez Expósito

Inter-American Development Bank

Christine Powell

University of the West Indies, Kingston

Discussion Paper No. 10296 October 2016

IZA

P.O. Box 7240 53072 Bonn Germany

Phone: +49-228-3894-0 Fax: +49-228-3894-180 E-mail: iza@iza.org

Any opinions expressed here are those of the author(s) and not those of IZA. Research published in this series may include views on policy, but the institute itself takes no institutional policy positions. The IZA research network is committed to the IZA Guiding Principles of Research Integrity.

The Institute for the Study of Labor (IZA) in Bonn is a local and virtual international research center and a place of communication between science, politics and business. IZA is an independent nonprofit organization supported by Deutsche Post Foundation. The center is associated with the University of Bonn and offers a stimulating research environment through its international network, workshops and conferences, data service, project support, research visits and doctoral program. IZA engages in (i) original and internationally competitive research in all fields of labor economics, (ii) development of policy concepts, and (iii) dissemination of research results and concepts to the interested public.

IZA Discussion Papers often represent preliminary work and are circulated to encourage discussion. Citation of such a paper should account for its provisional character. A revised version may be available directly from the author.

ABSTRACT

A Snapshot on the Quality of Seven Home Visit Parenting Programs in Latin America and the Caribbean

Although there is ample support for the causal link between home visit parenting programs and child development outcomes, few studies have explored what it is that drives this relationship - to what extent home visit programs are implemented as designed in terms of the content and strategies used by home visitors. To our knowledge, comparable data on the quality and fidelity of implementation in home visit programs in Latin America and the Caribbean (LAC) does not exist. In light of this gap, this note presents a snapshot of home visit quality in seven countries in which home visits reach a considerable number of children. Using an observational checklist tool, we find strong rapport between visitors and families, and consistent involvement of caregivers and children in practicing activities during the visit. However, visitors rarely explain the importance of these activities in relation to child development, often times do not bring the necessary materials, and do little to encourage meaningful dialogue and feedback from caregivers nor demonstrate the desired activity or behavior. Only one third of the observed visitors emphasized language development throughout the visit. It is important to emphasize that these results are not generalizable due to the small and non-random nature of the sample of home visits observed. Nonetheless, this study serves as a pilot of the instrument and type of domains that can and should be measured in a home visit program in order to ensure implementation quality.

JEL Classification: J13, H53, H75, I38

Keywords: early childhood development, quality, home visiting programs, process quality,

Brazil, Nicaragua, Peru, Panama, Jamaica, Ecuador, Bolivia

Corresponding author:

Florencia Lopez Boo Inter-American Development Bank 1300 New York Ave. NW Washington, DC 20577 USA

E-mail: florencial@iadb.org

I. Introduction

Research from diverse fields such as psychology, biology, health, neuroscience, education, and economics demonstrates that children's experiences during the first few years of life have a long-lasting impact on their future wellbeing. Poverty, and low levels of parental education, among other social and environmental risk factors, limit the ability of many parents and caregivers to provide the care and stimulation that children need (Grantham-McGregor et al., 2007). As such, targeted investments in early childhood development are increasingly recognized as a necessary strategy to ensure that all children develop to their full potential (Berlinski and Schady, 2015).

Home-visit parenting programs are one such strategy. In these programs, trained home visitors come to families' homes to deliver curricula designed to promote socio-emotional, motor, language, and cognitive development. Some home visit programs also include health, maltreatment and neglect issues in the curriculum. Evidence from experimental and quasi-experimental evaluations of home visit programs across multiple contexts demonstrates the potential of these programs to improve a wide array of health, developmental, behavioral, health and education outcomes, particularly among the most vulnerable families (See a revision of this literature in Chapter 3 in Berlinski and Schady, 2015).

In the US, the best known and arguably one of the most successful home visit programs is the Nurse-Family Partnership (NFP) program, which began in the 1970s and now operates in 32 states. The NFP is a free program that provides low-income, first-time mothers with regular home visits from a trained nurse home-visitor from pregnancy until the child is at least two years old (Olds, 2006). Several randomized controlled trial evaluations of the NFP have found an impact on multiple maternal health outcomes, such as increased attendance at birth classes, better use of nutritional supplement programs, and fewer closely spaced pregnancies (Kitzman et al., 1997; Olds et al., 1986; Olds, Henderson, and Kitzman, 1994). In terms of child outcomes, the NFP is linked to fewer emergency room visits during the first two years of life, higher intellectual functioning and receptive vocabulary by age six, and by age nine, fewer behavioral and attention problems (Kitzman et al., 2010)

In the developing world, one of the most influential and well-studied home visit programs is one that took place in Jamaica in the late 1980s. The Jamaica program targeted 129 malnourished children aged 9 to 24 months in the poorest neighborhoods of Kingston. Half of these children were randomly assigned to a control group, and the other half received a weekly home visit from a trained community health worker who demonstrated positive play and early stimulation activities to caregivers. After 24 months of programming, researchers found a large and significant effect on cognitive development (in the magnitude of 0.8 standard deviations) (Grantham-McGregor et al. 1991). By the time they were 11 years old, the cognitive scores of children in the treatment group exceeded those of the control group by 0.4 standard deviations. Most impressively, 20 years after programming concluded, youth who had participated in the home visit program had a higher IQ and educational attainment, improved mental health, less violent behavior, and about

25 percent higher earnings than the control group (Walker et al., 2011; Gertler et al., 2014). Recent research from Colombia and Ecuador further demonstrates the potential of home visit programs (Attanasio et al., 2014; and Rosero and Ooseterbeek, 2011).

Although there is ample support for the causal link between home visits and child development outcomes, few studies have explored what it is that drives this impact. Little is known about what exactly takes place during the visit, and to what extent programs are implemented as intended. Visit content and implementation strategies vary widely depending on program guidelines, home visitor qualifications and training, and beneficiary characteristics, among other factors, but this kind of implementation data is nonetheless essential. From a programmatic standpoint, systematically collected data on the quality of implementation can be used to develop home-visitor training and supervision practices and to inform ongoing program improvement efforts. At a policy level, this kind of information is necessary in order to determine what it takes to replicate the positive effects of pilot versions of home visit programs. To bring home visit programs to scale, policy makers must determine how to keep costs at reasonable levels without sacrificing program quality. This requires unpacking the "black box" of program implementation so as to identify the processes and interactions that occur during home visits.

Existing research on the quality of implementation of home visits comes almost exclusively from the US. Analyses of one component of home visit quality—the frequency and duration of home visits—suggest that most participants only receive about half of the number of visits expected (Kitzman, 2004; Ingoldsby et al., 2013; Riley et al., 2008), and many leave the program before their eligibility ends (Duggan et al., 2000; Kitzman, 2004; Love et al., 2002)

Even in the US, however, there is limited documentation of what happens during the home visit—that is, the topics discussed, the specific strategies home visitors use, and the nature of interactions between home-visitors and families. One notable exception comes from a 2010 study of families participating in two different home visit programs, Part C and Early Head Start (Peterson et al., 2007). In this study, trained enumerators used the Home Visit Observation Form (HVOF) and the Home Visit Observation Form Revised (HVOF-R) to document the home visit process, focusing on the nature and content of interactions between home visitors, caregivers and children among 28 families participating in Part C and 92 families participating in EHS. Visits were videotaped and viewed simultaneously by two to three observers in order to calculate interrater reliability. ¹

Peterson et al. find that Part C home-visitors spend more than 50 percent of the visit teaching the child directly; less than one percent of the home visit time is spent modeling parent-child activities. In contrast, EHS home-visitors spend most of the visit interacting with the caregiver about family-related issues and various child development topics, and dedicated about 19 percent of visit time to coaching caregiver-child interactions. These results are not consistent with the stated objective of both programs, which is to strengthen families' ability to support their children's development. Nor are they consistent with the programs' implementation designs, both of which emphasize

¹ For Part C visits, inter-rater reliability was 0.85, and for EHS visits inter-rater reliability was 0.88.

facilitation of parent-child interactions. Moreover, data from the HVOF-R, which includes a measure of mothers' engagement during the visit, suggests that caregivers are much more likely to be highly engaged when home visitors use coaching strategies to deliver the content, as opposed to simply having a conversation with the caregiver or interacting with the child directly.

Another study of EHS finds similar results. Vogel et al. (2015) used the Home Visit Rating Scale – Adapted (HOVRS-A) to assess the quality of EHS home visits among 240 families. Most home visits scored between 3 and 4 out of a possible score of 5, considered "moderate quality." This score range indicates that visitors facilitate caregiver-child interactions and coach caregiver-child interactions only some of the time. Much of the visit is spent teaching the child directly or providing caregiver mentoring, rather than facilitating caregiver-child interactions (Vogel et al., 2015).

To our knowledge, comparable data on the quality and fidelity of home visit programs in Latin America and the Caribbean (LAC) does not exist. In light of this gap, this note presents a snapshot of the quality of home visits in seven countries in which home visit programs reach a considerable number of children: Bolivia, Brazil, Ecuador, Jamaica, Nicaragua, Panama, and Peru. We use an observational checklist instrument developed by the University of the West Indies and administered by a trained researcher.

Across all seven programs, we find that home visitors are generally successful at establishing a warm, positive relationship with families and children, but much less successful at following the curriculum, activities and behaviors established by the program. The activities and topics covered are age appropriate, and home visitors consistently emphasize their role as a *facilitator*, incorporating the mother/caregiver in games and exercises with the child. However, home visitors could do more to seek the mother's/caregiver's active participation not just in activities but also in conversation, feedback, evaluation and review of visit objectives and child development throughout the visit.

Given the small and non-random nature of the sample, our results are not representative of the seven programs visited. Rather, the main contributions of this study are (1) provide a snapshot of comparable data on home visit quality across seven programs in LAC, and (2) to demonstrate the potential of the Home Visit checklist to train, monitor and coach home visitors and their supervisors.

II. Methodology

2.1 Objectives

The study's primary objective was to collect up-to-date data describing the nature of home visitors' interactions with caregivers and children, the content of home visit activities, and the coaching strategies utilized by home visitors, in order to identify strengths and weaknesses among programs of diverse size, scope and methodology. To date, comparable data on the quality of home-visit parenting programs in the LAC region does not exist.

2.2 Definitions

2.2.1 Parenting Programs

Developmental science has typically considered parenting programs as those directed towards fostering stimulation and affecting parent-child interactions (Engel et al., 2007; Walker et al., 2011).² Programs focusing on nutrition, health, and neglect are usually considered outside the realm of the "parenting" umbrella.

In providing an overview of the quality of public parenting programs in the region, we take a more comprehensive view, focusing on interventions designed to foster caregiving practices t that have been shown to improve child development outcomes. In the absence of a standard term we will call these interventions parenting programs here. Across LAC, parenting programs face similar challenges, use similar delivery methods (such as home visiting), and target the marginalized or or otherwise vulnerable populations in the region or country. Analyzing these interventions together helps us to explore the potential benefits and challenges entailed in addressing multiple dimensions of caregiving behaviors and child development through home visits.

2.2.2 Quality of home visits

There is no universal consensus of what constitutes quality in home visit programs. Conceptions of quality are culturally and contextually dependent—what works in rural Bolivia will not necessarily work in urban Nicaragua. Moreover, existing home visit programs vary widely in terms of the qualifications and training of the home visitors, the curricula and content, the frequency and duration of the visits, and the institutional structures within which programs operate (not to mention costs). This complicates effort to develop a standard measure of quality that can be used across programs and countries.

Thus, rather than defining a specific set of standards or benchmarks that high quality programs must adhere to, the literature describes three dimensions that together constitute quality: dosage, content, and relationships (Paulsell et al., 2010). Of course, these elements do not operate in isolation – the interplay between dosage, content and relationships is also important for program

² Parenting is defined as "the process of promoting and supporting the physical, emotional, social, and intellectual development of a child" (Davies, 2000, Blackwell Encyclopedia of Social Work). Parents can promote and support the development of their children through activities associated with their hygiene, nutrition, stimulation, love, health care, and protection.

quality. For example, there is evidence from the US that families are more likely to continue participating in home visit programs if they have developed a quality relationship with their home visitor—thus, relationship quality affects dosage (Olds, 2006).

Furthermore, the nature of the relationship between program quality and outcomes is not necessarily linear. Stoltfuz and Lynch (2005) find that greater dosage (more home visits) does not necessarily lead to better outcomes, for example. Likewise, there is evidence that the most successful home visitors are those who can adapt visit content to the specific needs of the family, rather than rigidly following program protocol (O'Brien et al., 2012). This requires a degree of experience, training, and confidence that may be difficult to achieve at scale, however. Regarding the link between the quality of relationships and outcomes, although there is ample evidence that higher quality relationships result in increased impact on child development, little is known about how these relationships are formed or how they work in practice. In sum, the need for more and better data on program quality is clear.

Dosage and content are structural elements of quality, meaning they can be relatively objectively and easily measured through check-list type tools designed to record the frequency, number and duration of visits, the topics covered and the activities implemented.³ Measuring relationship quality is more challenging, although the caregiver-home visitor relationship is perhaps the most important aspect of home visit quality. Indeed, the success of home visit programs depends on the capacity of home visitors to effectively communicate and empower caregivers to adopt new parenting practices. Evidence suggests that home visit programs are most effective when the information provided is done so in an interactive, engaging manner that empowers participants (Sanders et al., 2008), and when interactions between caregivers and home visitors are stable, respectful, and warm (Paulsell et al., 2010; Miller & Rolnick, 2002; Riley et al., 2008).

All three elements can be measured by self-report, but relationship measures may be especially subject to self-report bias. Observation-based measures implemented by trained enumerators are therefore the preferred method. Given the importance of the relationship element of home visit quality, most existing instruments focus on the caregiver-home visitor relationship, while also including some aspects of dosage and content (see Schodt et al., 2015 for a description of existing tools).

_

³ Another aspect of dosage is the amount of time that caregivers spend practicing the activities demonstrated to them by the home visitor, such as reading or playing with children. This is harder to measure in a one-off observational checklist however, and is subject to self-report bias when included in caregiver surveys.

2.3 Sample

Our sample consists of seven parenting programs selected because they are among the only large-scale public parenting programs in LAC. ⁴ These include three national programs: Cuna Más in Peru, Creciendo con Nuestros Hijos (CNH) in Ecuador and Programa de Acompañamiento a la Política de Primera Infancia (PAIPPI) in Nicaragua, and three regional programs: Programa Primeira Infancia Melhor (PIM) in Rio Grande do Sul (Brazil), the Home Visits Program in Kingston and Saint Andrews (Jamaica) ⁵, and Atención Integral de la Niñez con Participación Comunitaria (AIN-C) in Panama. We also include an additional program implemented at the municipal level by the NGO Consejo de Salud Rural Andino (CSRA) in El Alto, Bolivia.

Five of the seven programs focus primarily on language, social and motor development (the Jamaican Home Visit Program, PIM, Cuna Más, PAIPPI and CNH), and are referred to as comprehensive development programs from here on). Some of these programs also go beyond, focusing on preventing maltreatment (PAIPPI) or handwashing behaviors (Cuna Mas). The programs in Bolivia and Panama are nutrition programs, focusing on healthy feeding practices for expecting mothers and young children. Further information on the structure and methodology of each program can be found in Appendix 2.

Between May and August 2104, a researcher trained in the application of the Home Visit Checklist observed home visits in all seven programs (40 home visits in total, at least five visits and between two to six unique home visitors per program, see Table 1 for details).

2.4 Instrument

The instrument used in this study is based on a checklist developed by the University of West Indies (UWI) to provide feedback to home visitors in Jamaica, Bangladesh and Colombia. The original checklist was revised and adapted by the authors for this study, in collaboration with UWI.

⁶ The Home Visit Checklist consists of 31 items, covering the following sections:

- 1. **Basic information**: date, location, duration of visit, child's age, child's sex, identification of primary caregiver.
- 2. **Visit description:** who participated (child, primary caregiver, other adults/children present)
- 3. **Review of last visit**: home visitor checks about play sessions between visits, caregiver demonstrates activities practiced.

⁴ With the exception of the program in Bolivia, which is run by an NGO and only operates in one municipality and the one in Jamaica that is not at scale. See Berlinski and Shady (2015) for a description of programs in LAC

⁵ In Jamaica there is no current at-scale home visit program, the home visitors observed had participated in previous phases of home visit programs run by the University of the West Indies, in coordination with the Ministry of Health.

⁶ UWI has been one of the lead research partners involved in designing, implementing and evaluating home visit programs, mainly in Jamaica.

- 4. **Activities and methods**: teaching (appropriate use of program manual, age appropriate activities, language emphasis), explanation and demonstration of activities for caregiver & child, participation (review and feedback).
- 5. **Relationship home visitor/caregiver**: how well home visitor listens, responds, encourages, and gives positive/constructive feedback to home visitor, quality of the overall relationship between home visitor and caregiver.
- 6. **Relationship home visitor/child**: how well home visitor responds & encourages child, gives enough time to complete activities, emphasizes language throughout, overall relationship between home visitor and child.
- 7. **Overall visit participation & environment**: whether or not child & caregiver actively participated, home visitor's overall effort to promote participation, overall atmosphere

The instrument also measures the home visitor's preparation for the visit and whether or not the materials and activities used are age appropriate, and, for child development programs, the degree to which the home visitor promotes language development throughout the visit, given that language development is one of the most important areas for school readiness and also one of the areas in which socioeconomic achievement gaps are largest in LAC (Schady, et al., 2015). Each item is scored on a Likert type scale.

In addition to the checklist, information on program structure, experience, and design was collected through a questionnaire applied to program coordinators/directors in each country (frequency of visits, home visitor's profile and compensation, supervision/monitoring/training structure, curriculum design, number of years/months of execution). These qualitative data, along with the information gleaned through informal interviews with program coordinators and observations throughout the visits serve to put the quantitative data collected through the Home Visit Checklist in context and are essential to the interpretation of the Checklist data.

For the nutrition programs, the Home Visit Checklist was modified to include information on how the anthropometric measures (children's weight) were conducted, if applicable, and the quality of the nutrition/feeding practices discussed. Checklist items referring to the games and activities implemented during the visit and the quality of the relationship between the home visitor and the child were not included in the nutrition checklist, since the nutrition programs are directed at the mother/primary caregiver, and do not include activities for the child. Both checklists can be found in Appendix 1.

2.5 Training and inter-rater reliability

The training in the Home Visit Checklist tool consisted of 4 days of tool revision, piloting, interrater reliability checks and tool re-revision led by Dr. Christine Powell of the University of West Indies. The first and second day of training began with a revision of the theory and evidence guiding the development and use of the Home Visit Checklist (in particular, for example, the importance of assessing the quality of the interactions between the home visitor and caregiver, and the logic behind individual items, such as whether or not the home visitor gave the caregiver

time to practice the activities from the previous visit). This was followed by a detailed revision of the scoring for each item, with specific examples and case studies.

The third and fourth days of training were dedicated to piloting and inter-rater reliability checks. In total, five home visits, conducted by four different home visitors, were observed, three with boy children and two with girl children, aged 6 months to 4 years old. The homes visited were located in three low-income areas in and around Kingston: one urban site and two peri-urban sites. The home visitors observed had a range of qualifications and work experience. Following the piloting in the morning, the afternoon sessions of days three and four consisted of an inter-rater reliability (IRR) check between the researcher and Dr. Powell and a qualitative review of application and scoring, item-by-item. Inter-rater reliability was high – above .80 for the first two visits and above 0.90 for the last three visits. All inconsistencies in scoring were addressed and slight modifications in the checklist items were made.

2.6 Scoring

To minimize interruption and ensure that home visitors and families conducted as "natural" a visit as possible, the researcher filled out the checklist in private immediately after each visit concluded, rather than during the visit itself. To calculate the score for each item, a value was assigned to each possible answer, such that: Not observed/Never = 1, Inadequate/Almost never = 2, Adequate/Some of the time = 3 & Good/ Most of the time = 4. Thus, the score for each item ranges from 1 to 4, with 1 being an exceptionally poor performance and 4 being a "good" performance⁷.

2.7 Methodological Limitations

The main limitations of this study are the small sample size (five to seven visits per program), and the fact that each community, home visitor, and family included in the study were hand-selected by program coordinators in each country. Thus the sample is by no means representative of the overall quality of home visits in each program. Furthermore, the programs vary greatly in terms of the number of years/months of implementation, coverage, and structure. In light of these considerations, the Checklist data do not serve to determine the program with best overall quality of visits, given the significant structural differences among programs. Rather, these data provide an individual "snap-shot" of each program, describing how home visitors and families interact in home visits, and identifying strengths and weaknesses in terms of each program's capacity to promote healthy caregiving practices. The information collected from program coordinators through the questionnaire contributes to an understanding of how program design mechanisms such as home visitor remuneration and training, supervision and monitoring relate to visit quality. This information is vital for policy makers interested in expanding or improving home visit parenting programs.

⁷ The responses to some items do not all follow the "Non-existent/Never" pattern (for example, the possible answers for the last item in the checklist are: uncomfortable, neutral, happy/comfortable, and very happy). Regardless, for all items the range of possible values is 1 (worst) to 4 (best).

In spite of all efforts to ensure that home visitors and families were comfortable with the research study, the visits observed were not necessarily "natural." The presence of the researcher, along with program coordinators and additional program staff in some cases, inevitably made home visitors and families nervous, thereby potentially limiting visit quality (or improving visit quality, if home visitors were inspired to put on a show for the visitors). In addition, in some cases program coordinators interrupted during the visit to give tips to the home visitors (reminding the home visitor to encourage the caregiver's participation, for example).

In the field, a few items from the instrument were found to be superficial measurements of the quality of participation and coaching of parents. See Appendix 3 for proposed revisions to the Check-list instrument. Similarly, the Home Visit Checklist has not been validated in relation to child development outcomes (predictive validity). That is, we do not know whether good performance in this instrument predicts better child development.

In addition, the interpretation of score values is not necessarily standardized across all items (for example, a score of a 3 (meaning "adequate") is perfectly acceptable for items such as "home visitor's demonstration of the activity," whereas a score of 3 ("some of the time") is much less than ideal for items such as "home visitor was responsive to the caregiver."

A final minor limitation is the fact that some visits were conducted in languages that the observer does not speak (Portuguese in Brazil, Awajún and Quechua in Peru, Kuna in Panama, and, to a limited extent, Aymara in Bolivia). However, the majority of the checklist items can be completed based on observation (body language, tone, activities developed), and items that require more than observation were not evaluated when necessary (for example, description of the quality of the explanation the visitor provides to the caregiver). When the visit was conducted entirely in indigenous language (Amazons in Peru, Kuna Yala islands in Panama), the program coordinator (or other program staff present during data collection) reviewed and interpreted what happened in each visit with the researcher after each visit (topics the home visitor covered, questions the home visitor asked).

III. Context: overview of the seven programs in this study

In Latin America, parenting programs usually vary in terms of:

- 1. Delivery model (e.g., home visits for individual households, or group sessions in a home, community or health center);
- 2. Presence of children during sessions;
- 3. Frequency of sessions (e.g., weekly, bi-weekly or even monthly);
- 4. Duration of sessions (e.g., one or two hours);
- 5. Type of activities (e.g., structured curriculum vs. unstructured one);
- 6. Type of materials (e.g., homemade, bought by the program).

The way these features are combined depends on the objectives of the program and on the context where the intervention occurs. In addition, scale, budget constraints, human resource availability, and the differing curricular demands across programs require that, in some cases, the home visitor or group facilitator that interacts with the family is a paraprofessional (like the community health workers in the Brazilian PIM), while in others it is a community member (such as the Cuna más in Peru and PAIPPI in Nicaragua) trained and supervised by the program. As opposed to parenting programs in developed countries, programs in LAC have been more focused on the children and less on the caregiver.

The region has two types of home visiting-based parenting programs:

1. Programs focused on affecting **nutritional outcomes**:

- Exist in almost all LAC countries in some form and were originally conceived to reduce undernutrition.
- Are frequently administered on a monthly basis, and generally staffed by community members with minimal formal education.
- Usually provide caregivers with printed material to engage the subject of the intervention in specific activities. In particular, staff weigh the child and based on the result of this assessment provide nutritional counselling.

2. Programs focused on affecting early care, stimulation, and developmental outcomes8:

- Are a more recent initiative and have more limited coverage in LAC.
- Are often administered on a weekly basis. Some programs employ better educated staff with relevant experience, fluency in local languages, and familiarity with local context and customs.
- Usually have an emphasis on the facilitator's interactions with the caregiver.

As can be seen in Table A2.1, all programs target the most vulnerable populations in the region using some ad hoc or national targeting method. The coverage of these programs varies significantly. CNH in Ecuador is by far the largest programs (~356,400 children), followed by PIM in Brazil, PAIPPI in Nicaragua and Cuna Más in Peru (~40,000 children). The operating costs of these programs vary too, reflecting differences in substantive operational aspects such as the frequency of the home visits and staffing decisions. For instance, Table A2.3 shows that employment conditions in these programs are mostly poor: Only CNH and PIM pay minimum wages to their home visitors, and the remaining programs offer visitors a modest stipend.

12

⁸ Programs focused on affecting early care and stimulation particularly through home visits have started only recently in LAC. For example, the newest child development national programs Cunamás (Perú) and Amor para los Más Chiquitos (Nicaragua) were launched in 2013. In contrast, there is a long history in the region of programs designed to improve child nutrition because this has been the main risk factor for child development identified and prioritized by policy makers.

A more detailed overview of the seven programs included in this study can be found in Tables A2.1 (targeting strategies and issues of coverage and costs), A2.2 (design features of the interventions) and A2.3 (home visitor's characteristic) in Appendix 2.9

IV. Overall results

4.1 Sample Basic Statistics

The following tables describe the number of visits observed, average visit duration, and average age of the child per program, as well as whether the child and caregiver participated¹⁰.

Table 1: Child Development Programs Sample: Basic Statistics

		ber of v		Duration visit	Child's age	Child and caregiver
	Total	Girls	Boys	(minutes)	(months)	participated (*)
Jamaica-HV	6	5	1	42.5	26.5	6
Brazil-PIM	5	2	3	46	16.6	5
Peru-Cuna Más	7	6	1	56.4	25.5	7
Nicaragua- PAIPPI	6	5	1	45	21.5	6
Ecuador-CNH	5	1	4	40	16.2	5

^(*) In all cases the principal caregiver was the mother. Also, in Peru, there were 2 visits in which caregiver and father participated, while in Nicaragua, in 1 visit both caregiver and father participated

Table 2: Nutrition Programs Sample: Basic Statistics

			ber of vis	sits	Duration of visit	Child's age	Child and caregiver
	Total	Girls	Boys	Expecting mother	(minutes)	(months)	participated (*)
Bolivia – CSRA	6	3	2	1	41	8.4	4 children and 1 caregiver
Panama – AIN-C	5	3	2	0	18	9.4	5

^(*) In Panama, all caregivers were the mother, while in Bolivia only one caregiver was the mother.

⁹ A full description of the parenting programs listed in Tables A.21-A.2.3 can be found in Araujo, López Bóo and Puyana (2013)
¹⁰ In general, home visitors should work with beneficiary families to schedule visits when both the caregiver and the

¹⁰ In general, home visitors should work with beneficiary families to schedule visits when both the caregiver and the child can participate.

4.2 Findings: Child development programs

Results from the checklist are analyzed two ways: First, we present the distribution of scores (number of observations and percent per answer, per item), as described in Tables 3 and 4 for the full sample, and then in Section V for each country separately. Second, we analyze the overall score for each item, as presented in the Figures 1 and 2 below.

Table 3 presents the overall distribution of results for the five child development programs visited. The main strength of the visits observed is the positive relationship home visitors have with families. Caregivers and children are happy to see the visitor, and the visitor behaves respectfully with families, acknowledging that he/she is a guest at their house. Often the children come running to greet the educator and eagerly await the visit's activities. The overwhelming majority of the visitors are warm, patient, and supportive with children. They consistently praise and encourage them. In many cases, we observed that (appropriately) the caregiver and the child practice the activities together throughout the visit, rather than the home visitor doing the activities with the child, while the caregiver observes. Another strength is that most of the activities conducted during the visits are age-appropriate.

A successful visit requires the home visitor to: revise the content of previous activities ¹¹, emphasize language development throughout the session, explain the developmental objective of the activities to the caregiver, and suitably demonstrate them. Unfortunately, a large majority of the observed visitors fail to achieve these objectives. Less than half of visitors devote appropriate time to reviewing the past week's activities verbally, and less than a third encourage the caregiver to elaborate or demonstrate with the child the activities they had practiced since last visit. Despite visitors being good at mentioning to caregivers the importance of reading or looking at books with their child and naming objects in the household, just half of them explain developmental activities for the caregiver, and only one third emphasized language development throughout the visit. Only one quarter of the visitors suitably demonstrated activities to the child.

Furthermore, although the interactions with the family are very amicable, the content and approaches used by visitors are not always as envisioned by program designers. For example, most visitors ask caregivers if they have any questions or opinions at least once or twice throughout the visit. However, this rarely serves to achieve meaningful participation, given that most mothers respond "no," and the visitor makes no further effort to encourage the caregiver to actively engage not only through modeling/practicing the activities, but also through discussing her child's development and voicing her reflections, observations, suggestions, doubts or concerns. Likewise, while visitors are very quick to praise the children for every activity attempted or completed in the majority of the visits, only a third of them provide positive reinforcement or feedback to caregivers.

¹¹ Home visit programs are designed to reinforce behaviors by encouraging caregivers to practice the activities with their children in between visits. The five child development programs visited in this study include training for the home visitors on the need to ask caregivers to describe and to *demonstrate* the activities they did with their children throughout the week.

Table 3: Child Development Programs: Score distribution per item

Description of activity			Overa	all score o	listrib	oution ¹²		
Review o	f activiti	es done	since	last visit				
	Not ob	served	Ina	dequate	Ad	equate	(Good
	N	%	N	%	N	%	N	%
Home visitor (HV) asks caregiver about play sessions between visits	4	13.8%	1	3.5%	6	20.7%	13	44.8%
HV asks caregiver to demonstrate w/child what had been done since last visit	8	27.6%	2	6.9%	5	17.2%	9	31.0%
Activi	ties and	method	s: tea	ching	•	•		
	Not observed		Ina	dequate	Ad	equate		Good
	Ν	%	N	%	N	%	N	%
HV uses the program educational material appropriately (manual/booklet)	1	3.5%	2	6.9%	9	31.0%	5	17.2%
HV prepared for the visit in advance	3	10.3%	3	10.3%	3	10.3%	20	69%
HV demonstrates age-appropriate activities and materials	1	3.5%	1	3.5%	5	17.2%	22	75.8%
HV emphasizes language development throughout the visit	4	13.8%	4	13.8%	11	37.9%	10	34.5%
Activities and me	thods:	explanat	ion ar	nd demon	strati	on		
	Not ob	served	Inadequate		Adequate		(Good
	Ζ	%	N	%	N	%	N	%
HV's verbal explanation of activities to the caregiver	4	14.8%	5	18.5%	4	14.8%	14	51.8%
HV's demonstration of activities to the caregiver	3	10.3%	1	3.5%	7	24.1%	18	62.1%
HV's verbal explanation of activities to the child	2	6.9%	2	6.9%	14	48.3%	11	37.9%
HV's demonstration of activities to the child	2	6.9%	3	10.3%	16	55.2%	8	27.6%
Activitie	s and m	ethods:	parti	cipation				
	Never		Almo	st never		ne of the time		st of the time
	Ν	%	N	%	N	%	N	%
HV asks caregiver to practice activities with child	1	3.5%	2	6.9%	6	20.7%	20	69%
HV reviews activities with caregiver at end of visit and agreed on which activities caregiver would practice between visits	2	6.9%	4	13.8%	6	20.7%	17	58.6%

_

 $^{^{12}}$ Table does not include "non-applicable" thus not all rows add up to 100%, and total N varies by item.

Relations	ship bet	ween HV	and c	aregiver				
	N	ever		lmost never		e of the ime		t of the ime
	N	%	N	%	Ν	%	N	%
HV listens to caregiver	0	0%	0	0%	3	10.3%	26	89.7%
HV is responsive to caregiver	0	0%	1	3.5%	6	20.7%	22	75.9%
HV asks caregiver's opinion /asked for questions throughout the visit	3	10.3%	6	20.7%	9	31%	11	37.9%
HV encourages and positively reinforces the caregiver	1	3.5%	7	24.1%	10	34.5%	11	37.9%
Overall relationship between HV and caregiver is warm and supportive	0	0%	1	3.5%	2	6.9%	26	89.7%
Relation	nship b	etween H	V and	child				
	Never Almost Some of the never time					t of the ime		
	N	%	N	%	Ν	%	N	%
HV listens to child and responded to his/her vocalizations/gestures	0	0%	2	6.9%	4	13.8%	23	79.3%
HV praises child when he/she attempts/completes an activity	0	0%	2	6.9%	7	24.1%	20	69%
HV talks about the activities the child does throughout the visit, or talks to the child while the child does the activities	3	10.3%	8	27.6%	6	20.7%	12	41.8%
HV gives the child enough time to explore materials and complete activities	1	3.5%	1	3.5%	4	13.8%	23	79.3%
Overall relationship between HV and child is warm and supportive	0	0%	2	6.9%	1	3.5%	26	89.7%
Overall	particip	ation and	atmo	sphere				
	N	ever	Almo	ost never	Son	ne of the time		st of the time
	N	%	N	%	N	%	N	%
Child actively participates	0	0%	3	10%	2	6.9%	24	82.8 %
Caregiver actively participates	0	0%	3	10.3%	11	37.9%	15	51.7 %
HV makes a significant effort to encourage participation	3	10.3%	0	0	10	34.5%	16	55.2 %
Overall atmosphere of the visit is	Uncon	nfortable	N	leutral		lappy / nfortable	Ver	y happy
collaborative and supportive	1	3.5%	1	3.5%	20	69%	7	24.1 %

The distribution of scores as presented in the table above provides a description of the overall performance on each item. The total score, however, allows for a visual representation of the scores. We thus present total scores by module of the Checklist in Figures 1 and 2 below.

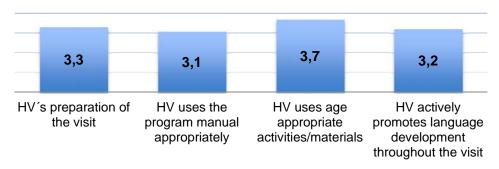
The analysis of scores below shows that average scores across programs never go beyond an "adequate" score of 3 points; with many items (demonstration of activities, promotion of language development and encouragement of language development through the visit) being below that threshold consistently. ¹³

Figure 1: Child Development Programs: Average score per item, all programs

Review of activities done since last visit

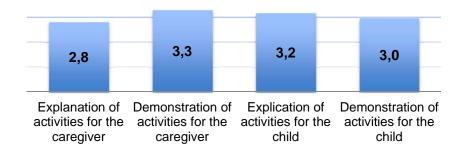
3,1 2,4 HV asks caregiver about activities practiced during the week HV asks caregiver to demonstrate activities practiced

Activities & methods: Teaching

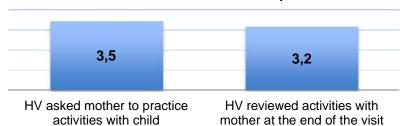


¹³ To calculate the score for each item, a value was assigned to each possible answer, such that: Non-existent/Never = 1, Inadequate/Almost never = 2, Adequate/Some of the time = 3, Good/ Most of the time = 4, Very good/always = 5. Thus, the score range for each item ranges from 1 to 5, with 1 being an exceptionally poor performance and 5 being a very good performance.

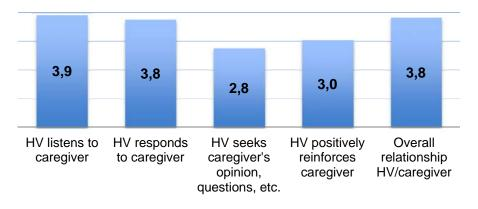
Activities & teaching: Explanation & demonstration



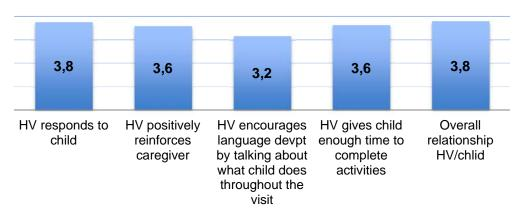
Activities & methods: Participation



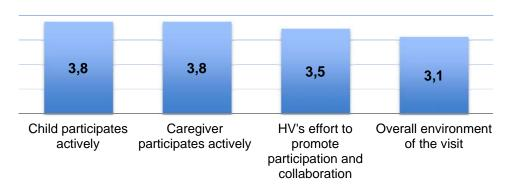
Relationship HV - Caregiver



Relationship HV - Child



Overall visit participation & environment



When looking at scores per program (not reported), there is a clear heterogeneity among countries, with PIM in Brazil achieving the highest scores across most items. This variation most likely reflects structural differences, such as program size, monitoring, supervision, support and training system and whether home visitors receive a salary or a stipend, among other factors, not to mention the length of time a program has been in operation. In Nicaragua, for example, PAIPPI had only been in implementation for 6 months at the time it was observed, while PIM in Brazil has over 10 years of experience. Moreover, PIM home visitors receive a salary, extensive training, and consistent (weekly) individualized monitoring and support. Section 5 provides more information about each program's structure and design that serve to explain these variations.

It is interesting to note, however, that differences in scores are not completely explained by structural factors. For example, the program CNH in Ecuador received notably high scores in most items, despite the fact that their visitors have an exceptionally high workload: each CNH educator visits at least 30 to 40 families per week (and attends an additional 30 to 40 families through group visits, for a total of 80 families), while visitors in other programs visit around 10 to 15 families.

4.3 Findings: Nutrition program

In the two nutrition programs observed, the following aspects stand out as strengths: first, as in the child development programs, home visitors have a supportive, respectful relationship with the mother/caregiver. Second, their use of program materials is particularly strong: in the CRSA program in Bolivia, home visitors put on interactive puppet shows for caregivers and reinforce the behavior change messages through the use of poster boards and pictures. It is encouraging that observations from the low-resource setting of the CSRA in Bolivia showed that ludic and participatory methodologies (e.g. puppets and actors) used to communicate behavioral change messages resulted in high scores in the quality of interaction between the educator, the mother and the child. In AIN-C in Panama, home visitors use printouts with images and a few words to discuss feeding practices with the caregiver, and also employ several tactics to engage the caregiver with the material, for example asking her to point at the image that represents a feeding practice she will implement during the following week. Third, at the end of each visit, home visitors discuss the topics covered with the caregiver and help her to select which feeding practices she will implement in the following week.

The programs could improve in the two following areas, however: first, most home visitors start the visit by asking if the child has been eating well and whether or not he/she is in overall good health, but do not ask about whether or not the caregiver has implemented the feeding practices discussed in the previous visit. Second, although home visitors make a concerted effort to encourage the caregiver's participation they could do more to encourage caregivers to talk during the visit (voice their concerns, observations, etc.) and to help caregivers plan not just which improved feeding practices to implement but *how* they will implement these changes.

Table 4: Nutrition programs: Score distribution per item

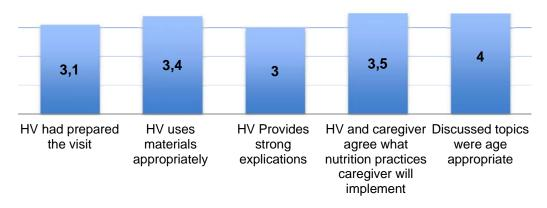
Description of activity			Ov	erall score	e disti	ribution ¹⁴	1				
Review of activities done since last visit											
		Not served	Inadequate		Ad	equate	Good				
		%	N %		N %		N	%			
HV followed up with caregiver about feeding practice discussed during the previous visit	5	45.5%	1	9.1%	3	27.3%	1	9.1%			
Activities and	metho	ods: Tea	chin	g & partic	ipatio	n					
	Noi	ne/not at all	Inadequate		Ad	equate	Good				
	N	%	N	%	N	%	N	%			
HV had prepared for the visit in advance	1	9.1%	0	0%	7	63.6%	3	27.3%			

¹⁴ Table does not include "non-applicable," thus not all rows add up to 100%, and total N varies by item

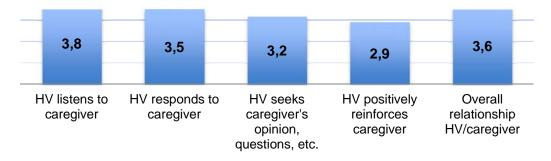
HV used the program educational material appropriately (manual/booklet/information sheets)		0%	1	9.1%	5	45.5%	5	45.5%			
HV provided strong explanations and motivations for healthy feeding practices		18.2%	1	9.1%	1	9.1%	7	63.7%			
HV reviewed feeding practices with caregiver at end of visit and agreed on which practices caregiver would focus on between visits	1	9.1%	0	0%	2	18.2%	8	72.7%			
Topics discussed were age appropriate	0	0%	0	0%	0	0%	11	100%			
Relationship between HV and caregiver											
	Never		Almost never		Some of the time		Мо	st of the time			
	N	%	Ν	%	N	%	N	%			
HV listened to caregiver	0	0%	0	0%	2	18.2%		81.8%			
HV was responsive to caregiver	0	0%	2	18.2%	1	9.1%	8	72.7%			
HV asked caregiver's opinion /asked for questions throughout the visit	1	9.1%	0	0%	6	54.6%	4	36.4%			
HV encouraged and positively reinforced the caregiver	2	18.2%	2	18.8%	1	9.1%	6	54.6%			
Overall relationship between HV and caregiver was warm and supportive	1	9.1%	0	0%	2	18.2%	8	72.7%			
Overall p	partic	ipation ar	nd at	mospher	Э						
		Never		Almost never		ne of the time	Мо	st of the time			
	N	%	N	%	N	%	N	%			
Caregiver actively participated	0	0%	2	18.2%	2	18.2%	7	63.6%			
HV's overall effort to encourage participation	0	0%	2	18.2%	4	36.4%	5	45.5%			
Overall atmosphere of the visit was warm and cooperative	Unc	omfortable)	Neutral		Happy/comf ortable		Very happy			
warm and cooperative	0	0%	2	18.2%	9	81.8%	0	0%			

Figure 2: Nutrition programs: Score per item 15

Activities & teaching: Explanation & demonstration



Relationship: HV - Caregiver



Overall participation & environment



¹⁵ In the review of activities since last visits, the average score is 2.

V. Results by country

5.1 Jamaica: Home Visit Program

As mentioned, at the time of data collection there was no home visit program currently in implementation in Jamaica. However, for the purposes of this study, the Child Development Research Group of the University of the West Indies organized visits with home visitors from a previous home visiting program that ran during 2011 to 2013 (Clinic-Based Program). Six different home visitors were observed, some with more than ten years of experience working as a home visitor in several different home visiting programs in Jamaica and some who only had worked only in the most recent program. Since the visits observed were not part of any current program, questions 4 and 5 of the Checklist instrument (referring to the review of the previous visit) do not apply. All visits took place in urban and semi-urban low-income areas in and around Kingston. Five of the six visits observed followed the appropriate methodology, while in one visit the teacher did not develop any activity or game with mother and child, rather, she just let the child play with toys she had brought and offered no explanation or feedback to the child or mother.

Overall, the Jamaican home visitors observed consistently emphasize language development throughout the visit, discussing with the caregiver at length the importance of talking to the child, even (or especially) while doing day to day activities or chores like bathing, cooking, and cleaning.

Table 5: Score distribution: Jamaica Home Visit Program

Description of activity		Overall score distribution									
Activities and methods: teaching											
	Not observed		In	adequate	Adequate		(Good			
	N	%	Ν	%	Ν	%	N	%			
HV used the program educational material appropriately (manual/booklet)	1	16.7%	0	0%	3	50%	2	33.3%			
HV had prepared for the visit in advance	1	16.7%	2	33.3%	1	16.7%	2	33.3%			
HV demonstrated age-appropriate activities and materials	0	0%	0	0%	1	16.7%	5	83.3%			
HV emphasized on language development throughout the visit	0	0%	1	16.7%	3	50%	2	33.3%			
Activities and met	hods	: explanati	on a	and demor	stra	ntion					
	Not observed			Inadequate		Adequate		Good			
	N	%	Ν	%	N	%	N	%			

HV's verbal explanation of activities to the caregiver	1	16.7%	1	16.7%	0	0%	4	66.7%
HV's demonstration of activities to the caregiver	1	16.7%	0	0%	3	50%	2	33.3%
HV's verbal explanation of activities to the child	0	0%	1	16.7%	3	50%	2	33.3%
HV's demonstration of activities to the child	0	0%	1	16.7%	4	66.7%	1	16.7%
1	and	methods:	par	ticipation	1			
		Never		Almost never		ome of ne time	Мо	st of the time
	N	%	N	%	N	%	N	%
HV asked caregiver to practice activities with child	0	0%	0	0%	3	50%	3	50%
HV reviewed activities with caregiver at end of visit and agreed on which activities caregiver would practice between visits	1	16.7%	1	16.7%	2	33.3%	2	33.3%
Relations	hip be	etween HV	and	l caregiver	•			
		Never	Almost never		Some of the time		Мо	st of the time
	N	%	N	%	Ν	%	N	%
HV listened to caregiver	0	0%	0	0%	2	33.3%	4	66.7%
HV was responsive to caregiver	0	0%	0	0%	3	50%	3	50%
HV asked caregiver's opinion /asked for questions throughout the visit	2	33.3%	2	33.3%	1	16.7%	1	16.7%
HV encouraged and positively reinforced the caregiver	0	0%	4	66.7%	1	16.7%	1	16.7%
Overall relationship between HV and caregiver was warm and supportive	0	0%	0	0%	1	16.7%	5	83.3%
Relation	nship	between H	IV a		1			
		Never		Almost never		ome of ne time	_	st of the time
	Ν	%	Ν	%	Ν	%	Ν	%
HV listened to child and responded to his/her vocalizations/gestures	0	0%	0	0%	2	33.3%	4	66.7%
HV praised child when he/she attempted/completed an activity	0	0%	0	0%	0	0%	6	100%
HV talked about the activities the child was doing throughout the visit, or talked to child while child did the activities	0	0%	1	33.3%	1	16.7%	3	50%
HV gave child enough time to explore materials and complete activities	0	0%	0	0%	3	50%	3	50%
Overall relationship between HV and child was warm and supportive	0	0%	0	0%	0	0%	6	100%

Overall participation and atmosphere										
		Never	Almost never		Some of the time		Most of the time			
	N	%	N	%	N	%	Ν	%		
Child actively participated	0	0%	0	0%	0	0%	6	100%		
Caregiver actively participated	0	0%	0	0%	5	83.3%	1	16.7%		
HV's made a significant effort to encourage participation	0	0%	0	0%	4	66.7%	2	33.3%		
Overall atmosphere of the visit	Uncomfortable		Neutral		Happy/comf ortable		Ver	y happy		
	0	0%	0	0%	5	83.3%	1	16.7%		

Table 6: Program description: Jamaica Home-Visit Program

Name of the page areas	Jamaiaan Hana Visitina Draman
Name of the program	Jamaican Home Visiting Program
Number of beneficiary children	n/a (see above).
Age range attended	6 – 18 months (Clinic-Based Program 2011-2013), although traditionally home-visit programs in Jamaica include children aged 6 months to 3 or 4 years.
Visit frequency	Traditionally 1 visit/week or 1 visit/2 weeks
Visit duration	30 – 45 minutes
HV profile (education, experience, remuneration)	Most have completed secondary or some secondary education. Some have gone on to do additional 1-year practical nursing program. In the most recent program (clinic-based program) the home visitors were community health aids. All home visitors receive additional training in early childhood development, early stimulation, home visiting techniques, and relationship building. Training is traditionally 1 month long, although for the clinic program home visitors received 1-week upfront w/3-4 days refresher half way through. Home visitors are traditionally employed through the University of West Indies (salaried, full time job). In the clinic-based program, the health aids are regular clinic employees (they do not receive any bonus for the visits, but they are given money to cover bus fares).
Number of families per home visitor	Home visitors traditionally attend between 16-20 families. In the clinic-based program there were 4-5 children per home visitor.

Curriculum: how is visit content determined?	Activities for <i>each visit</i> are defined in the manual based on child's age range, and home visitors are encouraged to modify the activities according to the child's capabilities (in practice, only more skilled home visitors are capable of recognizing children's individual needs/development status and modifying activities accordingly).
Curriculum: does the program place a special emphasis on language development?	Language development is included within the program curriculum. The methodology is constructed in such a way that if home visitors implement the visit as designed language development is consistently reinforced throughout the visit.
Materials and manuals: What does the home visitor bring with her to the visit?	Home visitors are supposed to bring materials (provided by the program – toys, blocks, books, foam boards, etc.) and a manual (not all need to carry manual). There is no manual left with the family, although sometimes home visitors leave toys with the family.
Supervision, monitoring and support structure for home visitors	Home visit programs in Jamaica generally employ two levels of supervision: - Contact with supervisor: via phone, e-mail, whatever - On-site monitoring of visits
Visit preparation	Home visitor should review and prepare all materials and activities ("these are the things I'm going to do, these are the things I'm going to take"). Normally, health aids meet with supervisor to plan visits, and adjust according to child's needs and developmental status. Health aids are supposed to maintain books registering activities reviewed (from previous visit), and completed per visit.
Length of time in implementation	Jamaica has implemented several programs over many years since the mid-1970s, the most recent clinic-based program ran from 2011 to 2013.
Degree of rotation among home visitors	There was not a lot of turnover in the clinic-based program. Most home visitors are quite stable, they love and value their jobs and only leave if migrating or if they go on to nursing school. Not all are hired as permanent employees; some are contractual (none leave voluntarily, some leave if their contract runs out).

5.2 Brazil: Programa Primeira Infancia Melhor¹⁶

The five visits observed took place in the town of Ronda Alta in north of the Rio Grande do Sul department (semi-urban context), with two different home visitors, one with 10 years' experience and one with one year of experience. The families visited were not particularly vulnerable. This is partly because program coordinators in Ronda Alta determined it was most

¹⁶ Detailed information on the program can be found in http://www.pim.saude.rs.gov.br/v2/

appropriate to visit families in relatively better conditions, due to the possibility that vulnerable families would reject the visit of the international researcher and/or feel uncomfortable with the visit. However, although PIM Ronda Alta operates in marginalized urban areas of the city, the team recognized that one of the main challenges they face has to do with reaching marginalized families in rural areas of the Ronda Alta municipality. It is worth mentioning that two of the families visited were incorporated into the program because the mother sought out the service, in other words, these two families were not selected based on financial need or vulnerability. Regardless, although the goal of PIM is to serve the most vulnerable families, the fact that families of varying socioeconomic classes seek out PIM's services shows that the program is widely recognized and valued within the community.

The two home visitors observed show a **strong understanding of the needs and characteristics of families**, and it is quite clear that they devote a significant amount of time to preparing for visits. In particular, their ability to respond and change the pace of the visit and/or to modify planned activities according to the needs and interests of children stands out.

For example, in one visit the child demonstrated great interest in a book that the home visitor had planned to introduce at the end of the visit. Instead of forcing the child to do the other activities planned, the home visitor recognized the child's interest and took advantage of this interest in order to incorporate new ways to use the book as an educational tool with the mother.

In the visits observed, the caregivers praised and encouraged their children often and practiced each activity with them without prompting from the home visitor. This is probably due to the fact that all families visited had at least several years of experience in the program and knew the visit methodology well. Nonetheless, at times the visits centered solely on the child. Home visitors could do more to promote the mother's (or caregiver's) participation. Still, the flow of the visit and overall relationship between home visitors and caregivers reflect the PIM home visitor's expertise.

Home visitors conclude the visits discussing with the caregiver what specific activities she will work on with her child during the week to come. Often these agreements center on the materials the caregiver will collect or the crafts she will make for the following weeks' activities, as opposed to interactive activities designed to promote child development and attachment. That said; it was evident that all the mothers visited dedicate much time to playing, reading, and talking with their children.

In three of the five visits observed, the mother or other family members discussed their perceptions of PIM (without any prompting). A grandmother mentioned that she notices a significant difference in the capabilities of her granddaughter who receives PIM visits versus her grandchildren of the same age who are not PIM beneficiaries. A mother commented that before she started receiving PIM visits she did not know how to play with her child and would often get frustrated when he cried or threw tantrums, but now she understands the importance of maternal affection and supervised exploration, now she feels much more competent as a mother.

Finally, an especially innovative aspect of PIM Ronda Alta is the radio program "PIM Radio Hour" that the supervisor of the Ronda Alta home visitors leads every Friday. PIM Radio Hour provides information about PIM as well as general information about early child development, human development, maternal health and early education. This is an initiative unique to PIM Ronda Alta, it is not a universal PIM practice, but it certainly helps to ensure that PIM is recognized and valued by the community at large in Ronda Alta.

Table 7: Score distribution: PIM

Description of activity			Ove	erall score	e dist	ribution					
Review	of act	ivities d	one s	ince last v	/isit						
		Not served	Ina	dequate	Ad	equate	(Good			
	N	%	Ν	%	Ν	%	Ν	%			
HV asked caregiver about play sessions between visit	0	0%	0	0%	1	20%	4	80%			
HV asked caregiver to demonstrate w/child what had been done since last visit	2	40%	0	0%	1	20%	2	40%			
Activities and methods: teaching											
		Not served	Ina	dequate	Ad	equate	(Good			
	N	%	N	%	N	%	N	%			
HV used the program educational material appropriately (manual/booklet)	0	0%	0	0%	3	60%	2	40%			
HV had prepared for the visit in advance	0	0%	0	0%	1	20%	4	80%			
HV demonstrated age- appropriate activities and materials	0	0%	0	0%	0	0%	5	100%			
HV emphasized on language development throughout the visit	0	0%	0	0%	1	20%	4	80%			
Activities and m			natio	n and der	nons	tration					
		Not served	Ina	dequate	Ad	equate	(Good			
	N	%	N	%	N	%	N	%			
HV's verbal explanation of activities to the caregiver	0	0%	1	20%	3	60%	1	20%			
HV's demonstration of activities to the caregiver	0	0%	0	0%	0	0%	5	100%			
HV's verbal explanation of activities to the child	0	0%	0	0%	2	40%	3	60%			
HV's demonstration of activities to the child	0	0%	0	0%	2	40%	3	60%			

Activities and methods: participation										
	Never		Almo	st never		ne of the time		st of the time		
	N	%	N	%	N	%	N	%		
HV asked caregiver to practice activities with child	0	0%	0	0%	3	60%	2	40%		
HV reviewed activities with caregiver at end of visit and agreed on which activities caregiver would practice between visits	0	0%	1	20%	3	60%	1	20%		
Relationship between HV and caregiver										
	Never			Almost never		Some of the time		st of the time		
	N	%	N	%	N	%	N	%		
HV listened to caregiver	0	0%	0	0%	0	0%	5	100%		
HV was responsive to caregiver	0	0%	0	0%	0	0%	5	100%		
HV asked caregiver's opinion /asked for questions throughout the visit	0	0%	0	0%	4	80%	1	20%		
HV encouraged and positively reinforced the caregiver	0	0%	0	0%	2	40%	3	60%		
Overall relationship between HV and caregiver was warm and supportive	0	0%	0	0%	0	0%	5	100%		
Relati	ionsh	ip betwe	een H\	/ and chil	d					
	1	Never		Almost never		Some of the time		st of the time		
	N	%	N	%	N	%	Ν	%		
HV listened to child and responded to his/her vocalizations/gestures	0	0%	0	0%	0	0%	5	100%		
HV praised child when he/she attempted/completed an activity	0	0%	0	0%	3	60%	2	40%		
HV talked about the activities the child was doing throughout the visit, or talked to child while child did the activities	0	0%	0	0%	0	0%	5	100%		
HV gave child enough time to explore materials and complete activities	0	0%	0	0%	0	0%	5	100%		
Overall relationship between HV and child was warm and supportive	0	0%	0	0%	0	0%	5	100%		
Overal	l part	icipatio	n and	atmosphe						
		Never		Almost never	Soi	me of the time	Most of the time			
	N	%	Ν	l %	N	%	N	%		

Child actively participated	0	0%	0	0%	0	0%	5	100%
Caregiver actively participated	0	0%	0	0%	2	40%	3	60%
HV's made a significant effort to encourage participation	0	0%	0	0%	1	20%	4	80%
Overall atmosphere of the visit	Uncomfortable		N	leutral		appy / Ifortable	Ver	y happy
·	0	0%	0	0%	1	20%	4	80%

Table 8: Program description: PIM

Name of the program	Programa Primeira Infancia Melhor
Number of beneficiary children	268 municipalities 2,733 home visitors 54,460 families 59,906 children served 8,169 expecting mothers served It is a regional program, led by the state government of Rio Grande do Sul (does not have national coverage).
Age range attended	Children aged 0 to 6 years old (and pregnant women)
Visit frequency	Children 0 to 3: weekly Children 4 to 6: weekly in groups of 4 to 6
Visit duration	~45 minutes
Home visitor profile (education, experience, remuneration)	Most home visitors have at least a high school diploma, but it is not a requirement. They receive 60 hours of training (more if they don't have a high school degree). Home visitors receive a salary, although the amount varies among municipalities. State funds cover the minimum wage, and municipal governments can complement the salary with additional municipal funds.
Number of families per home visitor	20 families per home visitor if 40hs per week contract, 17 families if 30hs per week and 14 families if 20 hs per week contract.
Curriculum: how is visit content determined?	Every home visitor and every family have a Family Guide, with information about ECD, early stimulation activities, and good practices for child development. The activities for each visit are not defined in the manual, home visitors are responsible for preparing their own activities according to the individual needs/abilities of each child, with the orientation of the municipal monitor (supervisor).
Curriculum: is there a special emphasis in language development?	There is no special emphasis on language above other development dimensions, but home visitors are trained to put special emphasis in language if they notice that the child needs special attention in this area.
Materials and manuals: What does the home visitor bring with her to the visit?	Home visitors bring their PIM backpack with the Family Guide (which they review together with the mother during the visit), and also toys and books – most of which are

	constructed by the home visitor (using municipal resources).								
Supervision, monitoring and support structure for home visitors	Each municipality has a municipal technical team (GTM) responsible for identifying families to attend, supervising the home visitors' performance, evaluating the program and lessons learned, and articulating PIM with the network of local services. GTM (<i>Grupo Tecnico Municipal</i>) is composed of health, social services and education sector professionals as well as other public employees. The main supervision comes from the municipal and GTM's monitors who meet with the home visitors once a week to help them the plan their visits and discuss the advances/issues present in each family. Monitors and GTM provide ongoing direct supervision, training and support. Monitors receive a salary (working full time or part-time) and most have a professional degree in ECD or other relevant areas.								
Visit preparation	For each visit the home visitor should bring the materials she has selected for each activity and should also be prepared to review the Family Guide with the caregiver and give specific orientation/information.								
Length of time in implementation	10 years								
Degree of rotation among home visitors	Rotation varies. Some home visitors are students, i which case they work one to two years while studying an then look for other (better paid) jobs. Other times hom visitors are selected for political motives (vote-buying), i which case there is usually higher rotation.								

5.3 Peru: Cuna Más 17

In Peru's Programa Cuna Más, **7 visits were observed, with 6 different home visitors**, including one male home visitor. **Each home visitor had around one year of experience** (the program is about one year old). Three visits took place in indigenous **Awajún communities of the Amazon** in the northeastern part of the country, and four visits took place in a **Quechua community of the Altiplano** (high desert) in the southern part of the country. Cuna Más program directors arranged this itinerary to highlight the diversity of the Program's beneficiaries (Cuna Más is a nation-wide program). In both regions the visits were conducted primarily in indigenous languages (Awajún in the Amazons and Quechua in the Altiplano)¹⁸.

-

¹⁷ Detailed information on the program can be found in http://www.cunamas.gob.pe/

¹⁸ In the Amazon regions where the entire visit was conducted in Awajún, the quality of the explanation given to caregiver and child was not evaluated due to these language challenges. In the altiplano the visits were conducted in a mix of Quechua and Spanish, and there was more time after the visits to discuss with the program coordinator and home visitor how she had presented and explained the activities, so all items were scored.

There are several aspects that distinguish Cuna Más from other programs. First, each family creates Espacios de Juego (Play Spaces), with the help of the home visitor, as a prerequisite for joining the program. In each home visited, the Espacio de Juego occupy a significant space in the household. Families post pictures, gather toys, drawings, mobiles, books, and a large cushion for the child to play on. Each space includes a mix of homemade objects and purchased toys/posters. Most spaces are culturally relevant, as well. In the Amazons for example, Espacios de Juego includewoodcarvings of animals native to the Amazon (turtles, fish, etc.), and in the Altiplano families hang quilted scenes and mobiles in the art style native to their culture. In the Amazons some families even made additional play structures next to the homes. Families are very proud of these structures, and, moreover, the construction of the Espacios de Juego, particularly in the Amazon where fathers constructed wooden play houses and wooden figurines, are an effective way to encourage fathers to become involved in their child's development.



Mother and child in the Nazareth community of the Amazons with home visitor (in white shirt).

As well as toys, posters, and books, each Espacio de Juego includes a **homemade** *lavamanos* (sink), made out of a water bottle and a bucket. Before **each visit the home visitor instructs the mother to help the child wash his or her hands** (the mother and home visitor also washed their hands).

Another unique aspect of Cuna Más is the Kits de Juego. Each family receives a **Kit de Juego**, with blocks, animal figures, storybooks, and other simple play materials. In addition, home visitors bring a backpack with toys and books to each visit and then leave the toys and books with the family. The following week, the home visitor collects the toys she had left in the previous visit and replaces them with new toys. This ensures families can easily practice the activities developed in each visit. Children know the routine well, in all of the visits observed the children did not protest when the home visitor took back the toys from the previous week; they knew that the toys are always replaced. Importantly, home visitors also encourage families to use objects from the home and surrounding environment as toys and educational material for their children, so that the rotating toy sets are not the only play materials that the children have in the household. The practice of rotating toy sets is not without its problems, however. After one year of implementation many toys have been lost or damaged, and Cuna Más directors are discussing ways to modify this methodology.

Cuna Más visits are more structured and standardized than those of other programs (with the exception of CNH in Ecuador and Jamaica). The visit is divided into three moments: (1) *Vida en familia* (Family life), (2) *Jugando aprendo* (Learning by playing), and (3) *Cuentame un cuento* (Tell me a story). The majority of the home visitors observed are very competent, they clearly have a solid grounding in child development and are able to adapt the visit to best promote each child's individual needs and interests. **The visits in the Quechua community were particularly strong in terms of the quality of the participation of the caregiver**. Beyond simply inviting the caregiver to practice the activities with the children and asking her if she "had any questions," the home visitors observed in the Quechua community give the caregiver the opportunity to select which activities she wanted to do (from a menu of several options), and always explain the activity to the caregiver first and asked her how she would like to introduce the activity to the child. This provokes a dialogue between the home visitor and caregiver, and the home visitors use this opportunity to discuss how to promote the child's autonomy (independence) and the importance of always talking to the child.

Like PIM, Cuna Más is highly valued in the communities visited. Mothers, fathers, pre-school teachers, and other community members discussed the differences they observe between Cuna Más children and other children who are not program beneficiaries. **Cuna Más children are more active, more social, and learn faster, according to this anecdotal evidence**.

Table 9: Score distribution: Cuna Más

Description of activity	Overall score distribution ¹⁹								
Review of activities done since last visit									
	Not observed		Inadequate		Adequate		Good		
	N	%	N	%	N	%	N	%	

 $^{^{19}}$ Table does not include "non-applicable," thus not all rows add up to 100%, and total N varies according by item

33

HV asked caregiver about play sessions between visit	0	0%	,	1	14.3%	2	14.3%	5	71.4%		
HV asked caregiver to demonstrate w/child what had been done since last visit	0	0%	,	1	14.3%	3	42.9%	3	42.9%		
Activities and methods: teaching											
	Not observed		ı	nac	dequate	Adequate		(Good		
	N	%	1	١	%	N	%	N	%		
HV had prepared for the visit in advance	0	0%	,	1	14.3%	0	0%	6	85.7%		
HV demonstrated age- appropriate activities and materials	0	0%	()	0%	1	14.3%	6	85.7%		
HV emphasized on language development throughout the visit	0	0%	()	0%	3	42.9%	3	42.9%		
Activities and m	etho	ds: expl	ana	tio	n and der	nons	tration				
	ob	Not served	I	nac	dequate	Adequate		(Good		
	Ν	%	1	7	%	N	%	Ν	%		
HV's verbal explanation of activities to the caregiver	1	20%	,	1	20%	0	0%	3	60%		
HV's demonstration of activities to the caregiver	0	0%		1	14.3%	3	42.9%	3	42.9%		
HV's verbal explanation of activities to the child	0	0%		1	14.3%	2	28.6%	4	57.1%		
HV's demonstration of activities to the child	0	0%	2	2	28.6%	5	71.4%	0	0%		
Activit	ies ar	nd metho	ods	: р	articipati	on					
	N	ever	Al	Almost never			Some of the time		st of the time		
	N	%	١	I	%	N	%	N	%		
HV asked caregiver to practice activities with child	0	0%	C)	0%	0	0%	7	100%		
HV reviewed activities with caregiver at end of visit and agreed on which activities caregiver would practice between visits	0	0%	C)	0%	1	14.3%	6	85.7%		
Relation	nship	betwee	n H	V a	nd caregi	iver					
	Never			Almost never		Some of the time		Most of the time			
	N	%		Ν	%	N	%	N	%		
HV listened to caregiver	0	0%		0	0%	0	0%	7	100%		

HV was responsive to caregiver	0	0%	1	14.3%	1	1.14%	5	71.4%
HV asked caregiver's opinion /asked for questions throughout the visit	0	0%	1	14.3%	4	57.1%	2	28.6%
HV encouraged and positively reinforced the caregiver	0	0%	1	14.3%	2	28.6%	4	57.1%
Overall relationship between HV and caregiver was warm and supportive	0	0%	1	14.3%	0	0%	6	85.7%
Relati	ionsh	ip between	HV	and chile	d			
	Never		Almost never		Some of the time		Most of the time	
	N	%	Ν	%	Ν	%	Ν	%
HV listened to child and responded to his/her vocalizations/gestures	0	0%	0	0%	1	14.3%	6	85.7%
HV praised child when he/she attempted/completed an activity	0	0%	1	14.3%	1	14.3%	5	71.4%
HV talked about the activities the child was doing throughout the visit, or talked to child while child did the activities	0	0%	2	28.6%	2	28.7%	3	42.9%
HV gave child enough time to explore materials and complete activities	0	0%	1	14.3%	0	0%	6	85.7%
Overall relationship between HV and child was warm and supportive	0	0%	1	14.3%	0	0%	6	85.7%
Overal	l part	icipation ar	nd a	tmosphe	re			
	Never		Almost never		Some of the time		Most of the time	
	N	%	Ν	%	N	%	N	%
Child actively participated	0	0%	1	14.3%	0	0%	6	85.7%
Caregiver actively participated	0	0%	1	14.3%	2	28.6%	4	57.1%
HV's made a significant effort to encourage participation	1	14.3%	0	0%	1	14.3%	5	71.4%
Overall atmosphere of the visit	Unc	omfortable	1	Neutral		appy / nfortable	Ver	y happy
_	1	14.3%	0	0%	5	71.4%	1	14.3%

Table 10: Program description: Cuna Más

Name of the program	Cuna Más
Number of beneficiary children	~45,000 children at the time of visit It's a national program, directed at vulnerable rural areas of the country
Age range attended	Children aged 0 to 3 years. Pregnant mothers are also visited monthly
Visit frequency	Weekly
Visit duration	1 hour
HV profile (education, experience, remuneration)	Home visitors have to be able to read and write. Most have a high school degree; some have also completed some higher education. They receive a monthly stipend equivalent to 150 USD (a significant amount, more than symbolic). The initial training is one week long, with continuous "refresher" trainings throughout the year.
Number of families per home visitor	In average each home visitor is responsible for visiting 10 families. In semi-urban areas some home visitors have 12 families, and in rural areas with large distances between homes home visitors attend less than 10 families.
Curriculum: how is visit content determined?	Each home visitor has a Curriculum Guide to help guide visit planning based on child's age range, but activities for each visit are not rigidly defined. The first 8 weeks (2 months) of visits are the introduction period, in which the home visitor presents the program, develops trust with the family, helps create the Espacio de Juego, and identifies child's strengths and weaknesses through free play. After this period the regular visits begin. Cuna Más places less of emphasis than other programs on the home visitor doing the activity with the child. This happens in practice, but home visitors are instructed to help the caregiver develop the activity first with the child.
Curriculum: is there a special emphasis in language development?	The focus is on holistic child development, but home visitors are trained to emphasize language development in all moments of the visit (talking about what the child is doing, talking to the child even if the activity is designed for motor development, etc.).
Materials and manuals: What does the home visitor bring with her to the visit?	The home visitor brings her backpack with materials and rotating toy set to leave with the family. There are no program manuals or literature for the family.

	There is one Technical Assistant per every two communities, who is in charge of directly supervising home visitors. The frequency and quality of supervision varies greatly by community, and program directors were at the time this survey was conducted evaluating how to increase/strengthen the supervision mechanisms.
Supervision, monitoring and support structure for home visitors	Each community also forms a Management Committee and a Supervision Committee, responsible for managing the financial resources funnelled to Cuna Más from the national government and articulating the program with regional and community authorities and other social programs. There is also a Community Technical Assistant who is responsible for presenting the program to community leaders and maintaining consistent community articulation.
Visit preparation	The home visitor should have each of the visits three moments planned (<i>Vida en Familia, Jugando Aprendo, Cuéntame un Cuento</i>) and all materials necessary for the activities.
Time in implementation	About 1 year (program was launched at scale in April, 2013) at the time the survey was conducted
Degree of rotation among home visitors	There is a higher level of rotation among home visitors in coffee producing areas where home visitors can earn more working in the coffee harvest. There are also home visitors who work while studying (university), and then leave to find higher paying jobs upon completion of their degree.

5.4 Nicaragua: Programa de Acompañamiento a la Política de Primera Infancia 20



Home visitor (in blue hat) demonstrates how to use objects from the household to promote fine motor development.

Nicaragua's Programa de Acompañamiento a la Política de Primera Infancia (PAIPPI) is the **newest program** evaluated in this study (of the Child development programs); it had only been in implementation for about six months when fieldwork was conducted. **Fieldwork took place in three different communities: Boaco (urban), Camoapa (semi-urban), and La Libertad (rural).**

Visit quality varies greatly among the three communities visited. In the first community visited, the two visits observed (with two different home visitors) did not follow the established methodology. The home visitors did not develop any activities with the child; rather, they read the program booklet (*cartilla*) word for word and asked the caregiver if she had been taking her child to his or her medical check-ups (vaccination). Home visitors barely seek the participation of caregiver or child.

_

²⁰ Detailed information on the program can be found in http://www.mifamilia.gob.ni/?page_id=245

In Camoapa and La Libertad, on the other hand, the visits were much more organized and home visitors are much better prepared. This difference can most likely be explained by the fact that Camoapa and La Libertad were incorporated in PAIPPI's predecessor program, Programa de Atención Integral a la Primera Infancia (PAININ). Thus, municipal technical supervisors and the home visitors themselves in these communities had previous experience in home visits, whereas the methodology is completely new for most of the supervisors and home visitors in Boaco.

PAIPPI's strength lies in the use of *recursos de medio* (homemade toys and learning materials, from objects found in the household or surrounding areas). This is particularly important in given that the PAIPPI's beneficiary families are considerably more vulnerable than families visited in other programs (many beneficiary families in Nicaragua have dirt floors and one toy *at most*). PAIPPI does not provide toys or any kind of learning material for home visitors or families; thus, home visitors are expected to develop their own toys and materials, and, moreover, to help families find objects in the household to use (although some municipal delegations provide home visitors with basic materials like cloth, paper, and glue to make toys)²¹. In one visit observed in Camoapa, for example, a home visitor used an empty water bottle and corn kernels to help the child practice fine motor skills (putting the corn kernels into the small opening of the bottle). Mother and child were both very happy with this activity.

Table 11: Score distribution: PAIPPI

Description of activity	Overall score distribution							
Review of activities done since last visit								
	Not observed		Inadequate		Adequate		Good	
	Ν	%	N	%	N	%	N	%
HV asked caregiver about play sessions between visit	4	66.7%	0	0%	2	33.3%	0	0%
HV asked caregiver to demonstrate w/child what had been done since last visit	6	100%	0	0%	0	0%	0	0%
Activ	vities	and met	hods	: teaching	g			
	Not observed		Inadequate		Ad	equate	Good	
	N	%	Ν	%	Ν	%	Ν	%
HV used the program educational material appropriately (manual/booklet)	0	0%	2	33.3%	3	50%	1	16.7%

²¹ In La Libertad, the home visitors had teamed up with the National Institute of Technical Schools and attended workshops on craft making and toy making.

39

_

HV had prepared for the visit in advance	2	33.3%	0	0%	0	0%	4	66.7%
HV demonstrated age- appropriate activities and materials	1	16.7%	1	16.7%	1	16.7%	3	50%
HV emphasized on language development throughout the visit	2	33.3%	1	16.7%	2	33.3%	1	16.7%
Activities and n	netho	ds: expla	anatio	n and de	mons	tration		
	ob	Not observed		Inadequate		equate	Good	
	Ν	%	N	%	N	%	Ν	%
HV's verbal explanation of activities to the caregiver	2	33.3%	2	33.3%	1	16.7%	1	16.7%
HV's demonstration of activities to the caregiver	2	33.3%	0	0%	0	0%	4	66.7%
HV's verbal explanation of activities to the child	2	33.3%	0	0%	3	50%	1	16.7%
HV's demonstration of activities to the child	2	33.3%	0	0%	3	50%	1	16.7%
Activities and methods: participation								
	Never		Almost never		Some of the time		Мс	st of the time
	N	%	N	%	N	%	N	%
HV asked caregiver to practice activities with child	1	16.7%	2	33.3%	0	0%	3	50%
HV reviewed activities with caregiver at end of visit and agreed on which activities caregiver would practice between visits	1	16.7%	2	33.3%	0	0%	3	50%
Relatio	nship	betweer	n HV a	and careg	iver			
		Never		Almost never		ne of the time	Most of the time	
	N	%	N	%	Ν	%	N	%
HV listened to caregiver	0	0%	0	0%	0	0%	6	100%
HV was responsive to caregiver	0	0%	0	0%	0	0%	6	100%
HV asked caregiver's opinion /asked for questions throughout the visit	1	16.7%	3	50%	0	0%	2	33.3%
HV encouraged and positively reinforced the caregiver	0	0%	2	33.3%	4	66.7%	0	0%
Overall relationship between HV and caregiver was warm and supportive	0	0%	0	0%	1	16.7%	5	83.3%

Relationship between HV and child									
	Never		Almost never		Some of the time		Most of the time		
	N	%	Ν	%	N	%	Ν	%	
HV listened to child and responded to his/her vocalizations/gestures	0	0%	1	16.7%	1	16.7%	4	66.7%	
HV praised child when he/she attempted/completed an activity	0	0%	0	0%	2	33.3%	3	50%	
HV talked about the activities the child was doing throughout the visit, or talked to child while child did the activities	2	33.3%	0	0%	3	50%	1	16.7%	
HV gave child enough time to explore materials and complete activities	1	16.7%	0	0%	1	16.7%	4	66.7%	
Overall relationship between HV and child was warm and supportive	0	0%	1	16.7%	1	16.7%	4	66.7%	
Overa	II par	ticipation a	nd a	tmosphe	re				
		Never	Almost never		Some of the time		Most of the time		
	N	%	Ν	%	N	%	N	%	
Child actively participated	0	0%	2	33.3%	0	0%	4	66.7%	
Caregiver actively participated	0	0%	2	33.3%	1	16.7%	3	50%	
HV's made a significant effort to encourage participation	2	33.3%	0	0%	2	33.3%	2	33.3%	
Overall atmosphere of the visit	Uncomfortable		Neutral		Happy / comfortable		Ve	Very happy	
•	0	0%	1	16.7%	5	83.3%	0	0%	

Table 12: Program description: PAIPPI

Name of the program	Programa de Acompañamiento a la Implementación del Programa de Primera Infancia en Comunidades Priorizadas (PAIPPI)						
Number of beneficiary children	~45,000. It's a national program, with coverage in 37 urban and rural municipalities, selected for their high poverty levels.						
Age range attended	Children aged 0 – 6 years (focus is on 0 to 3 years)						
Visit frequency	Children 0 – 3 years old: every 15 days Children 4 – 6 years: every 2 months						
Visit duration	60 minutes						

HV profile (education, experience, remuneration) Number of families per home	The majority of the home visitors have completed high school, very few have completed technical or university studies. Home visitors receive initial training from the municipal technical supervisor in early childhood development and visit methodology, from two days to one week. Some home visitors are pre-school teachers. They receive a monthly stipend equivalent to 40 USD. Each home visitor attends 25 families on average.
visitor	Last tionie visitor attende 20 fattimes on avorage.
Curriculum: how is visit content determined?	The Curriculum Guide presents activities and learning modules per age range, with defined activities described for each visit (by child's age). The visit is supposed to consist of 6 moments (although in the practice this rarely happened): (1) Saludo a familia (family greeting presentation of objectives), (2) Acompañamiento (review of previous sessions and booklet), (3) Aplicación practica (exercises and games with the child), (4) Promoción de servicios (information about the program, and articulation with health and education services), (5) Compartir los logros (evaluation of the visit), (6) Acuerdos (agreement about what activities/games/exercise caregiver will implement during the following week.
Curriculum: is there a special emphasis in language development?	The focus is on holistic development, but home visitors are instructed to discuss with caregivers the importance of talking with child, naming objects, reading and looking at books, etc.
Materials and manuals: What does the home visitor bring with her to the visit?	Every home visitor receives a Tool Kit with the program booklet, the Curriculum Guide (which still had yet to be distributed), a towel and cushion to develop the visits comfortably in the homes. The emphasis is on the use of recursos de medio.
Supervision, monitoring and support structure for home visitors	Municipal technical supervisors are responsible for the direct monitoring and supervision of the home visitors, each is responsible for between 3 to 10 communities. Some have experience in previous ECD programs, but not all. In theory, all technical supervisors are supposed to have participated in the Certification program in ECD, but there has been a high level of rotation among supervisors (and home visitors, see below). Technical supervisors are responsible for <i>all</i> of the Ministry of the Family's activities in the municipality, so they have many other administrative and technical responsibilities in addition to PAIPPI supervision.
Visit preparation	Home visitors should have a schedule written out for each of the 6 visit moments, with activities and objectives clearly defined.
Time in implementation	6 months (since October 2013).
Degree of rotation among home visitors	Prior to the initial launch of the program MIFAN conducted a massive recruitment drive for home visitors, but a significant portion have since deserted the program, since

the central government eliminated the extra bonus they
had been distributing to public sector employees (about
10 USD per month that home visitors received in addition
to the 40 USD stipend). Also, during April and May many
municipalities did not distribute the 40 USD stipends due
to administrative backlogs, many home visitors left the
program.

5.5 Ecuador: Creciendo con Nuestros Hijos 22

In Ecuador five visits of the program Creciendo con Nuestros Hijos (CNH) visits were observed, with four different home visitors, all of whom had at least 3 years of experience. Three different communities were visited: an urban area outside of Quito, a rural area outside of Santo Domingo (south of Quito), and an urban barrio of Santo Domingo.

In contrast to the other programs visited, **CNH home visitors conduct only one activity per visit, and visits are shorter (about 30 minutes)**. Thus, each visit focuses on one development dimension: motor development, social development, or language development. This keeps visit content simple and clear, and also enables home visitors to visit many more families than in other programs (around 40/week). However, since each visit focuses on one particular dimension of development, **language development is not emphasized as strongly** as it perhaps should be, considering that in Ecuador, like most of the region, the most problematic developmental delays occur in language development. CNH home visitors do not talk about what the child is doing throughout the visit and do not often encourage the mother to remember to talk to the child, read and look at books with the child, name objects in the house, etc.

The visit consists of four moments, and this methodology was clearly followed in all of the visits observed: (1) Fase previa (family greeting, review of previous weeks activities), (2) Orientación (explication of the activity and why it is important), (3) Ejecución (caregiver and home visitor develop activity with the child), and (4) Control (evaluation of activity practiced and agreements about how caregiver and child will practice during the week). CNH does not include any type of booklet or reading material. Like Cuna Más, CNH families are encouraged to create play spaces in their homes, and like PAIPPI, CNH home visitors encourage families to create their own toys and play materials from existing resources.

CNH stands out in several ways. First, home visitors do a particularly good job of reviewing the previous week's activities with the caregiver. Beyond simply asking if she has been able to practice activities, home visitors always ask the caregiver to *demonstrate* the activity practiced, and the home visitor and caregiver then evaluate the child's improvements together. Second, home visitors achieve active, meaningful participation. They frequently ask the caregiver to review what has been discussed, asking, for example, "Why is this activity important? What is the

²² This program does not have an official website.

purpose of this activity?" during both the review of the previous week's activity as well as the presentation of the current weeks activity. Also, home visitors ask the caregiver to evaluate the child's performance ("Did Nina easily solve this puzzle, or was it hard for her? How could we make it easy for her? How can we challenge her? What other objects could we introduce?"). This promotes dialogue throughout the visit and also means that, compared to other programs, CNH home visitors do an especially good job of explaining each activity's objective and ensuring that the caregiver understands why each activity has been selected.



Home visitor (in white hat) with mother and child.

CNH also distributes a monthly magazine called *Veo Veo* with articles for the caregiver on ECD themes and also pictures, puzzles, and games for the children. The **families visited spoke** highly of **CNH** overall and also of the *Veo Veo* magazine.

Table 13: Score distribution: CNH

Description of activity	Overall score distribution							
Review of activities done since last visit								
	Not observed		Inadequate		Adequate		Good	
	N	%	Ν	%	Ν	%	Ν	%
HV asked caregiver about play sessions between visit	0	0%	0	0%	2	40%	3	60%

HV asked caregiver to									
demonstrate w/child what had been done since last visit	0	0%	1	20%	2	20%	3	60%	
<u></u>	ities	and met	hods	teaching	1	l			
	Not observed		Inadequate		Ad	Adequate		Good	
	N	%	N	%	N	%	N	%	
HV had prepared for the visit in advance	0	0%	0	0%	1	20%	4	80%	
HV demonstrated age- appropriate activities and materials	0	0%	0	0%	2	40%	3	60%	
HV emphasized on language development throughout the visit	2	40%	1	20%	2	40%	0	0%	
Activities and m			anatic	n and der	nons	tration	1		
		Not served	Ina	dequate	Ad	equate		Good	
	N	%	N	%	N	%	N	%	
HV's verbal explanation of activities to the caregiver	0	0%	0	0%	0	0%	5	100%	
HV's demonstration of activities to the caregiver	0	0%	0	0%	1	20%	4	80%	
HV's verbal explanation of activities to the child	0	0%	0	0%	5	80%	1	20%	
HV's demonstration of activities to the child	0	0%	0	0%	3	60%	2	40%	
Activit	ies ar	d metho	ods:	oarticipati			1		
		ever	Almost never			ne of the time		st of the time	
	N	%	N	%	N	%	N	%	
HV asked caregiver to practice activities with child	0	0%	0	0%	0	0%	5	100%	
HV reviewed activities with caregiver at end of visit and agreed on which activities caregiver would practice between visits	0	0%	0	0%	0	0%	5	100%	
Relation	nship	betweer	า HV ส	and careg					
		Never		Almost never	Some of the time			st of the time	
	Ν	%	N	l %	N	%	Ν	%	
HV listened to caregiver	0	0%	0	0%	1	20%	4	80%	
HV was responsive to caregiver	0	0%	0	0%	2	40%	3	60%	
HV asked caregiver's opinion /asked for questions throughout the visit	0	0%	0	0%	0	0%	5	100%	
HV encouraged and positively reinforced the caregiver	1	20%	0	0%	1	20%	3	60%	

Overall relationship between HV and caregiver was warm and supportive	0	0%	0	0%	0	0%	5	100%
Relati	ionsh	ip between	Н۷	and chil	d			
		Never	Almost never			e of the ime		st of the time
	N	%	N	%	N	%	N	%
HV listened to child and responded to his/her vocalizations/gestures	0	0%	1	20%	0	0%	4	80%
HV praised child when he/she attempted/completed an activity	0	0%	0	0%	1	20%	4	80%
HV talked about the activities the child was doing throughout the visit, or talked to child while child did the activities	1	20%	4	80%	0	0%	0	0%
HV gave child enough time to explore materials and complete activities	0	0%	0	0%	0	0%	5	100%
Overall relationship between HV and child was warm and supportive	0	0%	0	0%	0	0%	5	100%
Overal	l part	icipation ar	nd at	tmosphe				
		Never	Almost never		Some of the time		Most of the time	
	Ν	%	Ν	%	N	%	N	%
Child actively participated	0	0%	0	0%	2	40%	3	60%
Caregiver actively participated	0	0%	0	0%	1	20%	4	80%
HV's made a significant effort to encourage participation	0	0%	0	0%	2	40%	3	60%
Overall atmosphere of the visit	Uncomfortable		Neutral		Happy / comfortable		Very happy	
·	0	0%	0	0%	4	80%	1	20%

Table 14: Program description: CNH

Name of the program	Creciendo con Nuestros Hijos (CNH)
	200,400 is the estimated coverage (including children
Number of beneficiary children	aged 0 to 3, but only children aged 0 to 2 receive home
Transcr of Beneficially children	visits). The actual coverage is not registered (there is no
	system of coverage verification).
Age range attended	Children 0 to 2 years: home visits
Age range attended	Children 2 to 4: group sessions (with up to 8 families)
	1 visit per week.
Visit frequency	Once a month home visitors conduct "control visits," in
	which they ask caregivers to demonstrate the activities

	they have been practicing with their children, in order to
Visit duration	be sure that families are keeping up with commitments. About 30 minutes
VISIT duration	Home visitors used to be volunteers (with a stipend), but when the state took control of the program in 2012/13 all home visitors became public sector employees, with full benefits and a salary of approximately 700 USD).
Home visitor profile (education, experience, remuneration)	The education requirements were also raised, now home visitors must have a professional degree (home visitors w/out professional degree who were already incorporated in the program were allowed to continue despite not meeting this requirement). The state also offers continued professional education for home visitors (certificates in ECD). In some sectors professional degrees are rarer and home visitors are accepted with only a high school degree.
	Although these new requirements have been positive on the whole, program coordinators emphasized that a professional degree is not a guarantee of quality. Many home visitors w/out degrees are much more competent than their professional colleagues in terms of their ability to work in the community, with families, under sometimes difficult conditions.
Number of families per home visitor	Each home visitor attends 60 children (about 30 children aged 0 to 2 and 30 children aged 3 to 4). However, CNH has just changed its policy and now will attend only children aged 0 to 2 (this is because the Ministry of Education is assuming responsibility for children aged 3 and up). This means that home visitors will take on new families to maintain their 60 children minimum, but they will be expected to conduct 60 home visits per week. Coordinators and home visitors alike agree this will be impossible, thus at the central level program staff are evaluating new methodology, such as attending only 0 to 1 year olds through home visits and conducting group sessions for 2 year olds.
Curriculum: how is visit content determined?	Visit planning is based on age, through a Planning Guide or an Early Education Curriculum (there is a not a standardized book for visit planning that all home visitors use). Home visitors are responsible for defining their own activities based on child's individual developmental status and interests.
Curriculum: is there a special emphasis in language development?	There is no strong emphasis on language development.
Materials and manuals: What does the home visitor bring with her to the visit?	Home visitors receive a Tool Kit with material to develop their own toys and games. They are expected to come

	prepared for each visit with the toys and materials necessary to develop the activity.
	The supervision structure is another challenge currently facing CNH. Since the program restructuring in 2012/13 the number of technical supervisors decreased from 600 to 40. There is only one technical supervisor per district; each technical therefore is responsible for the direct supervision of around 200 home visitors.
Supervision, monitoring and support structure for home visitors	Some districts have been particularly creative in coming up with solutions for this problem, organizing workshops and demonstrations in groups and establishing apprenticeship systems, whereby newly hired home visitors shadow experienced home visitors. In other districts home visitors have emerged as leaders and now help technical supervisors with monitoring and supervision activities. CNH coordinators are evaluating how to formalize these mechanisms and practices.
Visit preparation	Home visitors should have all moments of the visit planned and should be able explain the objective of each activity in relation to child development.
Time in implementation	18 years (although program management and structure has changed several times)
Degree of rotation among home visitors	Recently there has been a lot of rotation, due to the fact that many of the newly hired professionals were not happy with the sometimes difficult working conditions (having to walk long distances between houses) and also the instability of the current contract system (home visitors are hired on a 6 month or year basis, and can earn a significantly higher salary in other similar positions, such as preschool teacher.

5.6 Bolivia: Consejo de Salud Rural Andino ²³

Unlike all other programs included in this study, the home visit program in Bolivia (nutrition program) is run by an NGO (Consejo de Salud Rural Andino – CSRA) and only operates in one municipality (El Alto). Thus, all six visits were observed in El Alto, an urban area located in the Andes mountains surrounding Bolivia's capitol, La Paz. Five different home visitors were observed, including one male home visitor.

²³ Detailed information on the program can be found in http://www.csra-bolivia.org/intro.php



Mother and child in El Alto watch puppet show put on by the home visitor.

The CSRA program is also very new, it had only been in implementation for about two months at the time of fieldwork (end of June, 2014). Home visitors impart messages about healthy feeding practices through interactive puppet shows in which the character "La Cholita Marina" (the grandmother or awicha in Aymara) discusses her concerns regarding breast feeding, what types of food to feed her child, etc. The first few characters Marina encounters give her bad advice ("Junk food! Give your child junk food! It's cheap and tasty!"), and finally, after several encounters with "El Zorro" (or tiwula in Aymara) or other characters offering malicious or poorly informed advice, La Cholita Marina's own mother appears and offers good advice ("No! Don't listen to the wolf! Your child needs protein, lots of protein, not junk food!").

Each family has a foam board with the child's name at the top and pockets to insert recipes, images of healthy feeding practices, and pictures of the child. In addition to feeding practices, home visitors emphasize the importance of hand washing. Some home visitors also discuss the importance of interacting with their children during mealtime, although this message was not

as strong as others. **Home visitors focus on one specific message per visit** (appropriate frequency of feeding, portion size, food types, or food consistency, among others).

Home visitors received extensive training in theater and participatory education, and **all home visitors observed consistently incorporated the caregiver and child into the dialogue with the characters during the puppet show**. After the puppet show, home visitors discuss the topics covered with the caregiver and help her choose which feeding practices she will implement during the week. **In general, home visitors were very good at the puppet show part of the visit, but could do more to encourage participation during the discussion part of the visit. That is, beyond asking the caregiver to repeat what happened in the puppet show (***"What was Marina worried about this time? What advice did she get?"***), home visitors could help the caregiver think about different ways she can implement the feeding practices discussed in the puppet show, or ask her what she would do if she were Marina, for example (some home visitors did do this, but not all).**

Table 15: Score distribution: CSRA

Description of activity			Ove	erall score	dist	ribution				
Review	of act	tivities de	one s	ince last v	/isit					
		Not served	Ina	dequate	Adequate			Good		
	Ν	%	Ν	%	N	%	Ν	%		
HV followed up with caregiver about feeding practices they had discussed during the previous visit	0	0%	1	16.7%	3	50%	1	16.7%		
Activities and methods: Teaching & participation										
	None/not at all		Inadequate		Adequate		Good			
	N	%	Ν	%	N	%	Ν	%		
HV had prepared for the visit in advance	0	0%	0	0%	4	66.7%	2	33.3%		
HV used the program educational material appropriately (manual/booklet)	0	0%	0	0%	4	66.7%	2	33.3%		
HV provided strong explanations and motivations for healthy feeding practices	1	16.7%	0	0%	0	0%	4	66.7%		
HV reviewed feeding practices with caregiver at end of visit and agreed on which practices caregiver would focus on between visits	0	0%	0	0%	1	16.7%	5	83.3%		

Topics discussed were age appropriate	0	0%	0		0%	0	0%	6	100%
Relation	nship	between	HV	ar	nd caregi	ver			
		Never			Almost never		ne of the time	Мо	st of the time
	N	%	1	Ν	%	N	%	Ν	%
HV listened to caregiver	0	0%	(0	0%	0	0%	6	100%
HV was responsive to caregiver	0	0%	(0	0%	1	16.7%	5	83.3%
HV asked caregiver's opinion /asked for questions throughout the visit	0	0%	(0	0%	2	33.3%	4	66.7%
HV encouraged and positively reinforced the caregiver	0	0%	(0	0%	0	0%	6	100%
Overall relationship between HV and caregiver was warm and supportive	0	0%	•	0	0%	0	0%	6	100%
Overal	l part	icipation	and	d a	tmosphe	re			
		Never		Almost never		Some of the time		Most of the time	
	Ν	%	1	N	%	N	%	Ν	%
Caregiver actively participated	0	0%	(0	0%	2	33.3%	4	66.7%
HV's overall effort to encourage participation	0	0%	(0	0%	1	16.7%	5	83.3%
Overall atmosphere of the visit		omfortabl	е	N	leutral	Happy / comfortable		Very happy	
was warm and cooperative	0	0%	(0	0%	6	100%	0	0%

Table 16: Program description: CRSA

Name of the program	Consejo de Salud Rural Andino – CSRA is the executing agency, the program itself does not have a specific name.
Number of beneficiary children	1,000
Age range attended	Expecting mothers and children aged 0 to 2
Visit frequency	Expecting mothers and children aged 0 to 12 months: every 15 days Children aged 13 to 24 months: monthly visits
Visit duration	30 minutes
HV profile (education, experience, remuneration)	All home visitors are professionals in the fields of health, nutrition and medicine; most have previous experience as community health workers. All received extensive training in maternal and infant health and nutrition, social work, theater, and participatory education methods. All are full time employees of CSRA.
Number of families per home visitor	Each attends 90 families.
Curriculum: how is visit content determined?	Messages are defined based on the age range of the child. Home visitors are expected to be able to evaluate the particular needs of the family/child to determine visit content.
Materials and manuals: What does the home visitor bring with her to the visit?	In addition to the folding puppet show stand and puppets, home visitors help the families decorate the poster with the child's name, picture, "tasks" for the weeks feeding practices, and principal messages about the family's goals for the child (i.e., to become a doctor, teacher, lawyer, etc.).
Supervision, monitoring and support structure for home visitors	Home visitors meet daily in the headquarters of CSRA to go over visit planning and register family data collected (register of families visited and their situation). Supervisors and coordinators are always present to help home visitors plan and to go over issues. In addition, supervisors conduct random observations of the home visits and also visit families to enquire about their satisfaction with the program. There are 2 full time supervisors (for 11 home visitors in total).
Visit preparation	Home visitors should have all materials for the puppet show, should have practiced or at least planned the puppet show, and also be prepared to discuss advances and follow up with the caregiver.
Time in implementation	The home visits started in April, 2014 (2 months of implementation at the time of fieldwork).
Degree of rotation among home visitors	Very low.

5.7 Panamá: Atención Integral a de la Niñez con Participación Comunitaria (AIN-C)²⁴

In Panama all visits observed took place in the Kuna indigenous community of the San Blas (Kuna Yala) archipelago in Panama's Caribbean coast. AIN-C is a more traditional home visit program; home visitors weigh the child and discuss feeding and nutrition practices with the mother. Two visits were observed on one island and three visits on another, slightly larger, neighboring island (5 different home visitors).

Quality varied significantly between the two islands. The first island visited was smaller and the home visitors operate with very limited supervision. The island does not have its own health center, so home visitors report to the nearby island. When weighing the children, the home visitors on the first island did not ask for the caregiver's permission or help, and also did not inform her of the child's weight and growth tendency. Furthermore, they had to be reminded to continue the visit after weighing the child, it's not clear if home visitors on this island consistently implement the counseling part of the visit. Staff from Ministry of Health (MINSA), has also documented lack of interaction and passivity of caregivers during the visits which is aligned with the findings here.

The situation was much different on the second, slightly larger, island. Here, the group of home visitors was tightknit and also very young (between 17 and 26). There is a health center on the island where the home visitors store their materials, and the health center doctor also provides (limited) support in terms of supervision and monitoring. A nutritionist had also previously been stationed full time on the island to provide on-going support to the home visitors. Finally, one home visitor had emerged as the leader of the group, home visitors referred to her for help with planning and organization and she made sure that the program continued after the departure of the nutritionist.

The home visitors on the second island took the child weights correctly, asking for the caregiver's permission and help, informing her of the child's weight and discussing child's growth patterns. Afterwards they sat down with the caregiver to go over the program material (slides with images of feeding practices); asking her opinion throughout the visit and helping her select which new feeding practices to implement.

_

²⁴ This program does not have an official website.

Table 17: Score distribution: AIN-C

Description of activity Overall score distribution									
Review	of acti	vities do	one s	ince last v	/isit				
		Not served	Ina	dequate	Ac	lequate		Good	
	Ν	%	Ν	%	N	%	N	%	
HV followed up with caregiver about feeding practices they had discussed during the previous visit	5	100%	0	0%	0	0%	0	0%	
	Weig	tht meas	suren	nent					
	1	Not served		dequate	Ac	lequate		Good	
	Ν	%	Ν	%	N	%	N	%	
HV demonstrated correct procedure when weighing child	0	0%	2	40%	0	0%	3	60%	
HV informed the caregiver of the child's weight & explained growth pattern	2	40%	0	0%	2	40%	1	20%	
Activities and methods: Teaching & participation									
		e/not at all	Inadequate		Adequate		Good		
	N	%	N	%	Ν	%	Ν	%	
HV had prepared for the visit in advance	1	20%	0	0%	3	60%	1	20%	
HV used the program educational material appropriately (manual/booklet)	0	0%	1	20%	1	20%	3	60%	
HV provided strong explanations and motivations for healthy feeding practices	1	20%	2	20%	0	0%	4	3%	
HV reviewed feeding practices with caregiver at end of visit and agreed on which practices caregiver would focus on between visits	1	20%	0	0%	1	20%	3	60%	
Topics discussed were age appropriate	0	0%	0	0%	0	0%	5	100%	
Relation	ıship l	between		ınd caregi					
	N	lever		Almost never		ne of the time	Мо	st of the time	
	Ν	%	N	%	N	%	N	%	
HV listened to caregiver	0	0%	0	0%	2	40%	3	60%	
HV was responsive to caregiver	0	0%	2	40%	0	0%	3	60%	

HV asked caregiver's opinion /asked for questions throughout the visit	1	20%	0	0%	4	80%	0	0%		
HV encouraged and positively reinforced the caregiver	2	40%	2	40%	1	20%	0	0%		
Overall relationship between HV and caregiver was warm and supportive	0	0%	1	20%	2	40%	2	40%		
Overall participation and atmosphere										
	· ·	ever	А	lmost never	Son	ne of the time	Мо	st of the time		
	· ·	-	А	lmost	Son		Mo N			
Caregiver actively participated	N	ever	A n	lmost never	Som	time		time		
	N	ever %	A n N	lmost never %	Som	time %	N	time %		
Caregiver actively participated HV's overall effort to encourage	N 0 0	ever % 0%	A n N 2 2	Imost never % 40%	Som N 0 3 Happ	time % 0%	N 3 0	time % 60%		



HV with mother and her two children (albinism is common in the Kuna population).

Table 18: Program description: AIN-C

Name of the program	Atención Integral de La Niñez a Nivel Comunitaria (AIN-C)
Number of beneficiary children	1,200 children (estimated coverage)
Age range attended	Children 2 years old and younger
Visit frequency	Monthly
Visit duration	1 hour
HV profile (education, experience, remuneration)	Home visitors are female volunteers selected by the community. They must know how to read and write, be at least 16 years old, and have someone in the community who can take care of their own children while they conduct home visits (if relevant). They receive an initial training of 5 full days in ECD and nutrition and visit methodology. Home visitors are volunteers, although they receive 25 USD per month to help with transportation costs.
Number of families per home visitor	8 – 12 families per home visitor
Curriculum: how is visit content determined?	The child's weight is taken in each visit. In terms of counseling, the visit content is determined by the program slides – the home visitor shows the mother the slides (by age range) and she selects the images that portray the feeding practices she implements or the current nutritional status of her child. With this information, the home visitor selects the correct slide to use for the informational (counseling) part of the visit.
Materials and manuals: What does the home visitor bring with her to the visit?	 Program Manual Slides for counseling Register of weight and visit information Balance and other materials necessary for taking child's weight (including growth chart)
Supervision structure	There should be one nutritionist per "population group" in charge of the direct supervision (at least 1x/month) of home visitors— but many nutritionists have left the program (due to issues with age payments). Regional supervisors and coordinators conduct bimonthly supervision rounds and refresher trainings. AIN-C is facing serious challenges in terms of supervision and monitoring (delays in payments of per diems for supervision trips, delays in wage distribution for supervisors and nutritionists). Thus, supervision seems to happen at an ad hoc basis, and is made much more difficult by the fact that the Kuna Yala community is particularly hard to access and costly (all supervision visits require travel by boat across large distances).

Visit preparation	Home visitors should have all materials ready and be prepared to provide individualized information for the caregiver
Time in implementation	About 1 year, program started in May, 2013
Degree of rotation among home visitors	2013 – aprox. 20% left the program 2014 – aprox. 40% left the program This is largely due to delays in the per-diem payments (administrative backlogs). In many communities it has been hard to find replacement home visitors.

VI. Conclusions

This study provides up-to-date data on the quality of home visit child development and nutrition parenting programs in the LAC region. This unique "snap-shot" of seven prominent home visit programs finds that home visitors are generally successful at establishing strong rapport with families, covering age appropriate activities, and involving the child and caregiver in activities such as songs, dances, and games. However, visitor often fail to provide meaningful explanations and feedback to caregivers, and demonstrate a limited emphasis on language development. Many times required materials are often missing, the child is not challenged, and there is little constructive feedback and coaching provided to the caregiver.

The ultimate goal of this exercise has been to provide a pilot in order to I inform early childhood development policy in the LAC region. Future research could expand upon this study by (a) incorporating larger, more representative sample of home visits in each program, (b) analyzing these data in relation to program effects on early childhood development and parenting outcomes and (c) comparing results of different observational instruments, especially those that demonstrate predictive validity.

VII. References

Araujo, M. C., F. López Boo, and J. M. Puyana. 2013. *Overview of Early Childhood Development Services in Latin America and the Caribbean.* Washington, DC: Inter-American Development Bank.

Attanasio, Orazio P., Camila Fernández, Emla O. A. Fitzsimons, Sally M. Grantham-McGregor, Costas Meghir, and Marta Rubio-Codina. 2014. "Using the Infrastructure of a Conditional Cash Transfer Program to Deliver a Scalable Integrated Early Child Development Program in Colombia: Cluster Randomized Controlled Trial." *BMJ* 349 (September): g5785. doi:10.1136/bmj.g5785.

Berlinski, Samuel, and Norbert Schady, eds. 2015. *The Early Years*. New York: Palgrave Macmillan US. http://link.springer.com/10.1057/9781137536495.

Duggan, Anne, Amy Windham, Elizabeth McFarlane, Loretta Fuddy, Charles Rohde, Sharon Buchbinder, and Calvin Sia. 2000. "Hawaii's Healthy Start Program of Home Visiting for at-Risk Families: Evaluation of Family Identification, Family Engagement, and Service Delivery." *Pediatrics* 105 (Supplement 2): 250–59.

Engle, P. L., M. M. Black, J. R. Behrman, M. Cabral de Mello, P. J. Gertler, L. Kapiriri, R. Martorell, M. E. Young, and the International Child Development Steering Group. 2007. "Strategies to Avoid the Loss of Developmental Potential in More than 200 Million Children in the Developing World." *Lancet* 369(9557) January: 229–42.

Gertler, Paul, James Heckman, Rodrigo Pinto, Arianna Zanolini, Christel Vermeersch, Susan Walker, Susan M. Chang, and Sally Grantham-McGregor. 2014. "Labor Market Returns to an Early Childhood Stimulation Intervention in Jamaica." *Science* 344 (6187): 998–1001. doi:10.1126/science.1251178.

Grantham-McGregor, Sally, Yin Bun Cheung, Santiago Cueto, Paul Glewwe, Linda Richter, Barbara Strupp, International Child Development Steering Group, and others. 2007. "Developmental Potential in the First 5 Years for Children in Developing Countries." *The Lancet* 369 (9555): 60–70.

Grantham-McGregor, S. M, C. A Powell, S. P Walker, and J. H Himes. 1991. "Nutritional Supplementation, Psychosocial Stimulation, and Mental Development of Stunted Children: The Jamaican Study." *The Lancet* 338 (8758): 1–5. doi:10.1016/0140-6736(91)90001-6.

Ingoldsby, Erin M., Pilar Baca, Maureen W. McClatchey, Dennis W. Luckey, Mildred O. Ramsey, Joan M. Loch, Jan Lewis, et al. 2013. "Quasi-Experimental Pilot Study of Intervention to Increase Participant Retention and Completed Home Visits in the Nurse–Family Partnership." *Prevention Science* 14 (6): 525–34. doi:10.1007/s11121-013-0410-x.

Kitzman, Harriet J. 2004. "Effective Early Childhood Development Programs for Low-Income Families: Home Visiting Interventions during Pregnancy and Early Childhood." *Tremblay RE, Barr RG, Peters RDeV, Eds. Encyclopedia on Early Childhood Development*, 1–7.

Kitzman, Harriet J., David L. Olds, C. Henderson, C. Hanks, R. Cole, R. Tatelbaum, K. McConnochie, et al. 1997. "Effect of Prenatal and Infancy Home Visitation by Nurses on Pregnancy Oucomes, Childhood Injuries, and Repeated Childbearing: A Randomized Controlled Trial." *JAMA* 278 (8): 644–52.

Kitzman HJ, Olds DL, Cole RE, and et al. 2010. "Enduring Effects of Prenatal and Infancy Home Visiting by Nurses on Children: Follow-up of a Randomized Trial among Children at Age 12 Years." *Archives of Pediatrics & Adolescent Medicine* 164 (5): 412–18. doi:10.1001/archpediatrics.2010.76.

Love, John M., Ellen Eliason Kisker, Christine M. Ross, Peter Z. Schochet, Jeanne Brooks-Gunn, Diane Paulsell, Kimberly Boller, et al. 2002. "Making a Difference in the Lives of Infants and Toddlers and Their Families: The Impacts of Early Head Start. Volumes I-III: Final Technical Report [and] Appendixes [and] Local Contributions to Understanding the Programs and Their Impacts." http://eric.ed.gov/?id=ED472186.

Miller, W. R. & Rollnick, S. (2002). *Motivational Interviewing: preparing people for change (2nd* ed.). New York: Guilford Press.

O'Brien, R. A., Moritz, P., Luckey, D. W., McClatchey, M. W., Ingoldsby, E. M., & Olds, D. L. (2012). Mixed methods analysis of participant attrition in the nurse-family partnership. *Prevention Science*, 13(3), 219-228.

Olds, David L. 2006. "The Nurse–family Partnership: An Evidence-Based Preventive Intervention." *Infant Mental Health Journal* 27 (1): 5–25. doi:10.1002/imhj.20077.

Olds, David L., Charles R. Henderson, and Harriet Kitzman. 1994. "Does Prenatal and Infancy Nurse Home Visitation Have Enduring Effects on Qualities of Parental Caregiving and Child Health at 25 to 50 Months of Life?" *Pediatrics* 93 (1): 89–98.

Olds, David L., Charles R. Henderson, Robert Tatelbaum, and Robert Chamberlin. 1986. "Improving the Delivery of Prenatal Care and Outcomes of Pregnancy: A Randomized Trial of Nurse Home Visitation." *Pediatrics* 77 (1): 16–28.

Paulsell, D., Avellar, S., Martin, E. S., & Del Grosso, P. (2010). Home visiting evidence of effectiveness review: Executive summary. Mathematica Policy Research

Peterson, Carla A., Gayle J. Luze, Elaine M. Eshbaugh, Hyun-Joo Jeon, and Kelly Ross Kantz. 2007. "Enhancing Parent-Child Interactions through Home Visiting: Promising Practice or Unfulfilled Promise?" *Journal of Early Intervention* 29 (2): 119–40.

- Riley, Shireen, Anne E. Brady, Jessica Goldberg, Francine Jacobs, and M. Ann Easterbrooks. 2008. "Once the Door Closes: Understanding the Parent–provider Relationship." *Children and Youth Services Review* 30 (5): 597–612. doi:10.1016/j.childyouth.2007.11.011.
- Rosero, José, and Hessel Oosterbeek. 2011. "Trade-Offs between Different Early Childhood Interventions: Evidence from Ecuador." Tinbergen Institute Discussion Paper. http://www.econstor.eu/handle/10419/87225.
- Sanders, M. (2008). Triple P-Positive Parenting Program as a public health approach to strengthening parenting. *Journal of Family Psychology* 22(4): 506-517. doi: 10.1037/0893-3200.22.3.506
- Schodt, S. Parr, J. Araujo, C. Rubio-Codina, M. (2015) Measuring the Quality of Home-Visiting Services A Review of the Literature IDB Technical Note IDB-TN-881
- Stoltzfus, E., & Lynch, K. (2009). Home visitation for families with young children. R40705). Washington, DC: Congressional Research Service.
- Vogel, Cheri A., Pia Caronongan, Jaime Thomas, Eileen Bandel, Yange Xue, Juliette Henke, Nikki Aikens, Kimberly Boller, and Lauren Murphy. 2015. "Toddlers in Early Head Start: A Portrait of 2-Year-Olds, Their Families, and the Programs Serving Them. Volume 1: Age 2 Report. OPRE Report 2015-10." *Administration for Children & Families*. http://eric.ed.gov/?id=ED558558.
- Walker, Susan P., Susan M. Chang, Marcos Vera-Hernández, and Sally Grantham-McGregor. 2011. "Early Childhood Stimulation Benefits Adult Competence and Reduces Violent Behavior." *Pediatrics* 127 (5): 849–57. doi:10.1542/peds.2010-2231.
- Schady, N. Behrman, J., Araujo, M., Azuero, R. Bernal, R., Bravo, D., Lopez-Boo, F., Macours, K., Marshall, D., Paxson, C., & Vakis, R. (2014). "Wealth Gradients in Early Childhood Cognitive Development in Five Latin American Countries" *J. Human Resources* Spring 2015 vol. 50 no. 2 446-463
- Shankoff, J. (2010). Building a New Biodevelopmental Framework to Guide the Future of Early Childhood Policy. *Child Development* 81(1): 357-367.
- Walker, S. P., S. M. Chang, M. Vera-Hernández, and S. Grantham-McGregor. 2011. "Early Childhood Stimulation Benefits Adult Competence and Reduces Violent Behavior." *Pediatrics* 127(5) May: 849–57.

VIII. Appendix 1: Instruments

The following are the instruments used in this study:

• Child Development Home Visit Checklist – English

Department:	Supervisor:
Municipal:	Home Home visitor:
Community:	Name of child:
Date of visit	Child's age:
Time visit started	Primary Caregiver: Mother ☐ Father ☐ Grandparent ☐ Sibling ☐ Aunt/Uncle ☐ Other relative ☐ Non-relative ☐

Description of the Visit

1.	Did the child participate	in the visit?	Yes 🗆	□ No □	
	If No, why not?	Away □	Sick Sleepi	ing \square Other \square	
2.	Who was the visit condu	cted with?	Mother □	Father (Grandparent □
	Sibling \square	Aunt/uncle	Other rela	ative 🗆 Non-rela	ative 🗆
3.	Was anyone else preser	nt throughout (r	nost of) the visi	t? No □	Mother □
	Father Grandparer	it □ Child <5y 🛚	☐ Child >5y ☐ A	Aunt/uncle \square Oth	ner relative Non-
	relative				

Review of Last Visit

4.	Home visitor checked with caregiver about play sessions between visits (content, frequency, enjoyment)	Well	Adequately	A little	Did not check	N/A
5.	Home visitor asked the caregiver to demonstrate with the child what had been done since the last visit	0	Some of activities	Little of the activities	Home visitor did not ask	N/A

Activities and methods

6. Home visitor brought the <i>cartilla de Programa</i> to the visit?	Yes	No	No , but the caregiver had a copy	N/A	
7. Home visitor used cartilla de Programa Amor appropriately during the visit	Yes, appropriate	Adequately	Inappropriate	Did not N/A use	
Home visitor had prepared for the visit in advance	Good	Adequately	A little	Not at all	
9. Home visitor used age- appropriate materials and activities	Most correct	Some correct	Few correct	None correct	
Home visitor put special emphasis on language development	Yes, strong emphasis	Adequately	A little	None	
11. Home visitor explained the activities and objectives (what the child should achieve) to the caregiver	Good	Adequately	A little	Didn't explain	
12. Home visitor demonstrated the activities to the caregiver	Good	Adequately	A little	Didn't demonstra te	
13. Home visitor demonstrated the activities to the child	Good	Adequately	A little	Didn't demonstra te	
14. Home visitor explained the activities to the child	Good	Adequately	A little	Didn't explain	
15. Home visitor asked the caregiver to do the activities alone with the child	Most of the time	Some of the time	None	Didn't ask	
16. Home visitor got feedback from the caregiver on what she was going to do in the next week	Most topics remembered	Some topics remembered	Few topics remembered	Didn't ask	
17. Home visitor spent time discussing topics <i>unrelated</i> to the objectives of the visit with caregiver and other persons	None of the time	Very little time	Some of the time	Too much of the time	

Relationship between home visitor and caregiver

18. Home visitor listened to the caregiver	Most of the time	Some of the time	Little of the time	None
19. Home visitor was responsive to the caregiver	Most of the time	Some of the time	Little of the time	None
20. Home visitor asked the caregiver's opinion	Most of the time	Some of the time	Little of the time	None
21. Home visitor encouraged and positively reinforced the caregiver	Most of the time	Some of the time	Little of the time	None
22. Overall, the relationship between the home visitor and caregiver was warm, understanding and cooperative.	Most of the time	Some of the time	Little of the time	None

Relationship between home visitor and child

23. Home visitor listened to the child and responded to his/her vocalizations/gestures	Most of the time	Some of the time	Little of the time	None
24. Home visitor praised the child when he/she attempted/completed an activity	Most of the time	Some of the time	Little of the time	None
25. Home visitor talked about activities that child was doing	Most of the time	Some of the time	Little of the time	None
26. Home visitor gave child enough time to explore the materials and to complete the activities	Most of the time	Some of the time	Little of the time	None
27. Overall, the relationship between the home visitor and the child was warm, understanding and cooperative.	Most of the time	Some of the time	Little of the time	None

Overall visit: Participation

28. Child actively participated in the visit	Most of the	Some of	Little of the	None
26. Crilid actively participated in the visit	time	the time	time	
29. Caregiver actively participated in the	Most of the	Some of	Little of the	None
visit	time	the time	time	
	Home visitor	Home	Home visitor	Home
	did everything	visitor	made an	visitor
	she could to	made a	insufficient	maintaine
	encourage	sufficient	effort to	da
	equal	effort to	promote	dominatin
30. The home visitor's overall effort to	participation	promote	participation	g/
encourage participation		participati		authoritat
		on in		ive
		most		attitude
		parts of		througho
		the visit		ut the
				visit
31. The overall atmosphere of the visit	Very happy	Нарру	Neutral	Unhappy,
was				uncomfor
Was				table

• Child Development Home Visit Checklist – Spanish

Supervisor

Información básica

Departamento

Madre □

Otro pariente

Padre

Otro \square

Municipio	Educador
Comunidad	Niño
Fecha	Edad del niño
Inicio de la visita (hora)	Cuidador principal
Finalización de la vista (hora)	Madre □ Padre □ Abuelo/a □ Hermano/a □ Tío/a □ Otro pariente □ Otro □
Descripció	n de la visita
1. ¿Participó el niño en la visita? Sí □ No	
Si No, ¿por qué? No estaba presente □ Otro □	Estaba enfermo Estaba durmiendo
2. ¿Con quién se hizo la visita?	
Madre □ Padre □ Abuelo/a □ He Otro □	ermano/a □ Tío/a □ Otro pariente □
3. ¿Estuvo presente alguien más durante la m	ayor parte de la visita?? No □

Revisión de la visita anterior

Abuelo/a □ Hermano/a □

Tío/a □

4.	¿La educadora preguntó a la cuidadora acerca de las actividades aprendidas durante la visita anterior (contenido, frecuencia, percepción)?	Si, de manera buena	Si, preguntó lo suficiente	Sí, un poco	No se lo pregunt ó	n/a
5.	¿Dio la oportunidad de que el niño y la cuidadora mostraran lo que el niño había aprendido durante la visita pasada?	Sí, mostró la mayoría de las actividades	Sí, mostró algunas de las actividade s	Sí, pero solo mostró algunas actividade s	No se lo pregunt ó	n/a

Actividades y metodología

6. ¿Llevó la educadora la cartilla del programa?	Sí	No	No , pero la cuidadora la tenía	n/a
7. ¿La educadora utilizó la cartilla durante la visita?	Sí, de manera muy adecuada	Sí, de manera suficiente	Sí, de manera no adecuada	No la utilizó
8. ¿Qué tanto cree que la educadora había preparado para la visita?	Bastante (mucho)	Lo suficiente	Un poco	Nada
9. ¿La educadora utilizó materiales adecuados según la edad del niño durante la visita?	Todos adecuados	Algunos adecuados	Muy pocos adecuados	Ningún material adecuado
10. ¿La educadora hizo algún énfasis en el desarrollo del lenguaje?	Bastante (mucho)	Lo suficiente	Un poco	Nada
11. La manera como la educadora explicó el objetivo de las actividades (lo que el niño debe lograr) fue:	Buena	Regular	Insuficiente	No explicó el objetivo
12. La manera como la educadora modeló las actividades para la cuidadora fue:	Buena	Regular	Insuficiente	No las modeló
13. La manera como la educadora modeló las actividades para el niño fue:	Buena	Regular	Insuficiente	No las modeló
14. La manera como la educadora explicó las actividades al niño fue:	Buena	Regular	Insuficiente	No se las explicó
15. ¿La educadora dejó que la cuidadora hiciera la actividad sola con el niño?	Sí, para la mayoría de las actividades	Sí, para algunas de las actividades	Sí, para pocas actividades	No, para ninguna actividad
16. ¿La educadora y la cuidadora hablaron de las actividades que la cuidadora haría durante la semana con el niño?	Sí, hablaron de la mayoría de las actividades/ temas	Sí, hablaron de algunas actividades/ temas	Hablaron de muy pocas de las actividades /temas	No se lo preguntó
17. ¿La educadora habló sobre temas no relacionados a los objetivos de la visita con la cuidadora u otros miembros del hogar?	No, nunca	Muy poco	Sí, en algunos momentos	Sí, mucho (demasiad)

Relación entre la educadora y la cuidadora

18. ¿La educadora escuchó a la cuidadora?	Sí, la mayor parte del tiempo	Sí, parte del tiempo	Casi nunca	Nunca
19. ¿La educadora respondió oportunamente a la cuidadora?	Sí, la mayor parte del tiempo	Sí, parte del tiempo	Casi nunca	Nunca
20. ¿La educadora preguntó a la cuidadora su opinión?	Sí, la mayor parte del tiempo	Sí, parte del tiempo	Casi nunca	Nunca
21. ¿La educadora animó, motivó y dio retroalimentación positiva a la cuidadora?	Sí, la mayor parte del tiempo	Sí, parte del tiempo	Casi nunca	Nunca
22. ¿En general la relación entre la educadora y la cuidadora fue de calidez, comprensión, y cooperación?	Sí, la mayor parte del tiempo	Sí, parte del tiempo	Casi nunca	Nunca

Relación entre la educadora y el niño

23. ¿La educadora prestó atención al niño, le escuchó y respondió a sus vocalizaciones (sonidos o palabritas), gestos e intentos de comunicar?	Sí, la mayor parte del tiempo	Sí, parte del tiempo	Casi nunca	Nunca
24. ¿La educadora felicitó al niño cada vez que intentaba realizar una actividad o cuando conseguía realizarla?	Sí, la mayor parte del tiempo	Sí, parte del tiempo	Casi nunca	Nunca
25. ¿La educadora habló de las actividades que el niño hacía?	Sí, la mayor parte del tiempo	Sí, parte del tiempo	Casi nunca	Nunca
26. ¿La educadora procuró no apurarse y darle al niño el tiempo necesario para intentar realizar la actividad?	Sí, la mayor parte del tiempo	Sí, parte del tiempo	Casi nunca	Nunca
27. ¿En general la relación entre la educadora y el niño fue de calidez, comprensión, y cooperación?	Sí, la mayor parte del tiempo	Sí, parte del tiempo	Casi nunca	Nunca

Participación

28. ¿Participó el niño activamente a lo largo de la visita?	Sí, la mayor parte del tiempo	Sí, parte del tiempo	Casi nunca	Nunca
29. ¿Participó la cuidadora activamente a lo largo de la visita?	Sí, la mayor parte del tiempo	Sí, parte del tiempo	Casi nunca	Nunca
30. ¿Cómo calificaría la actitud de la educadora durante la visita?	Hizo mucho esfuerzo para provocar la participación y promovió la confianza	Hizo esfuerzo adecuado para provocar la participación y promovió la confianza	No promovió suficiente la participación y confianza	Actuaba de manera muy dominante
31. El ambiente general de la visita fue:	Muy feliz	Feliz/ cómodo	Neutral	Incomodo

Nutrition Program Checklist

Información básica

Departamento	Mujer embarazada Sí □ No □
	Supervisor
Municipio	Educador
Comunidad	Niño
Fecha	Edad del niño
Inicio de la visita (hora)	Cuidador principal
Finalización de la vista (hora)	Madre □ Padre □ Abuelo/a □ Hermano/a □ Tío/a □ Otro pariente □ Otro □

Descripción básica de la visita

	1. ¿Participó el niño en la visita? Sí	No 🗆
	Si No, ¿por qué? No estaba presente □ □ Otro □ N/A □	Estaba enfermo Estaba durmiendo
2.	¿Con quién se hizo la visita? Madre □ Padre □ Abuelo/a □ Herma □	no/a □ Tío/a □ Otro pariente □ Otro

3. ¿Estuvo presente alguien más durante la mayor parte de la visita?? No □							
Madre □	Padre □	Abuelo/a 🗆 Hermano/a 🗆	Tío/a □	Otro pariente Otro			

Toma del peso

4.	¿Llevó los equipos necesarios para la toma de peso? (tablilla	Sí, todos		N	0	
	plástica balanza, tabla de conversión)		Faltó tablilla plástica	Faltó plato graduado	Faltó balanz a	
5.	¿La monitora tomó el peso del	Sí		N	0	_
	niño?		Niño no estaba presente	Niño estaba enfermo	Madre no quería	cooperó
6.	¿La toma de peso si hizo de manera?	Muy adecuada	Suficient	te No		No tomó el peso
7.	¿Se informó a la madre del peso y tendencia del crecimiento del niño?	Sí, de manera muy adecuada	Sí, suficient	Sí, u e pod		No se lo informó

Consejería individualizada

8.	¿La monitora preguntó a la madre acerca de los temas conversados durante la visita anterior?	Si, de manera buena	Si, preguntó lo suficiente	Sí, un poco	No se lo preguntó	
9.	¿Llevó el manual /guía/láminas del programa (materiales de consejería individualizada y registro de situación del niño)	Sí, todos	Algunos	Pocos	Ningun os	N/A
10.	. ¿La monitora utilizó manual /guía/láminas durante la visita?	Sí, de manera muy adecuada	Sí, de manera suficiente	Sí, de manera no adecuada	No la u	tilizó
11.	¿Qué tanto cree que la monitora había preparado para la visita?	Bastante (mucho)	Lo suficiente	Un poco	Nad	а
12.	¿La monitora le ofreció motivaciones a la madre para promover las prácticas de alimentación adecuadas (según edad del niño)?	Sí	Sí, algunas	Muy pocas	N	0
13.	¿Los temas que la monitora presentó fueron adecuados para la edad del niño?	Sí	Sí, algunas	Muy pocas	N	0

14. ¿Cómo fueron los acuerdos que se hicieron al respecto las prácticas de alimentación y/o cuidados de salud que la madre haría durante el mes con el niño?	Bueno	Suficiente	Insuficiente	No se lo preguntó
15. ¿La monitora habló sobre temas no relacionados a los objetivos de la visita con la madre u otros miembros del hogar?	No, nunca	Muy poco	Sí, en algunos momentos	Sí, mucho (demasiado)

Relación entre la monitora y la madre

16 ¿La monitora escuchó a la madre?	Sí, la mayor parte del tiempo	Sí, parte del tiempo	Casi nunca	Nunca
17. ¿La monitora respondió oportunamente a la madre?	Sí, la mayor parte del tiempo	Sí, parte del tiempo	Casi nunca	Nunca
18. ¿La monitora preguntó a la madre su opinión?	Sí, la mayor parte del tiempo	Sí, parte del tiempo	Casi nunca	Nunca
19. ¿La monitora animó, motivó y dio retroalimentación positiva a la madre?	Sí, la mayor parte del tiempo	Sí, parte del tiempo	Casi nunca	Nunca
20 . ¿En general la relación entre la monitora y la madre fue de calidez, comprensión, y cooperación?	Sí, la mayor parte del tiempo	Sí, parte del tiempo	Casi nunca	Nunca

Participación

2	1. ¿Participó activamente a visita?	la madre a lo largo de la	Sí, la mayor parte del tiempo	Sí, parte del tiempo	Casi nunca	Nunca
2	2. ¿Cómo calific de la monito visita?	caría la actitud ra durante la	Hizo mucho esfuerzo para provocar la participación y promovió la confianza	Hizo esfuerzo adecuado para provocar la participación y promovió la confianza	No promovió suficiente la participación y confianza	Actuaba de manera muy dominante
2	3. El ambiente visita fue:	general de la	Muy feliz	Feliz/ cómodo	Neutral	Incomodo

Basic Program Information Checklist

Nombre del programa	
Número de niños atendidos	
Rango de edad niños atendidos	
Frecuencias de las visitas	
Duración de las visitas	
Perfil de educador/a (educación, capacitación, remuneración)	
Número de familias/niños per educador/a	
Currículo: ¿cómo se definen las actividades a realizar? (¿Según edad precisa? ¿Rangos de edad? ¿Número de visita? ¿Educadoras deben ajustar según capacidades observadas del niño?)	
Currículo/metodología: ¿se pone énfasis en el desarrollo del lenguaje?	
Materiales y manuales: ¿hay algún material/manual que la educadora debe llevar a cada visita?	
Estructura de supervisión	
Preparación de la visita: ¿cómo se espera que la educadora se prepara para cada visita?	
¿Por cuánto tiempo ha estado en ejecución?	
¿Nivel de rotación de educadoras?	

IX. Appendix 2: Overview of Programs characteristics

A2.1 Coverage and cost

Country	Brazil	Ecuador	Panama	Peru	Jamaica	Nicaragua	Bolivia
Program	Primera Infancia Melhor (PIM)	Creciendo con nuestros hijos (CNH)	Atención Integral de la Niñez en la Comunidad (AIN-C)	Cuna Mas	Home- Visit Program	Programa de Acompañamiento a la Política de Primera Infancia (PAIPPI)	Consejo de Salud Rural Andino – Home Visit Program (CSRA)
Focus	stimulation	stimulation	nutrition	stimulation	stimulation	stimulation	nutrition
Coverage	40,000	356,400	N/A	43,000	N/A	45,000	1,000
Geographic coverage	Rio Grande do Sul state	Nationwide Mainly rural	3 Indigenous Comarcas	Nationwide Mainly rural	N/A	Nationwide (37 urban and rural municipalities)	El Alto municipality
Age group served	Prenatal-72 mo.	0-60 mo.	0-24 mo. ^	0-36 mo.	6-42 mo.	0 – 72 mo. (focus on 0-36 mo.)	Prenatal-24 mo.
Target population **	Vulnerable families	Low-income families at risk	Indigenous population	Low-income families, malnourished children *	Vulnerable families	Families in high poverty municipalities	Vulnerable families
Targeting	Geographic	Availability of services in the area.	Geographic	Geographic		Poverty	
Centers	N/A	907 ad-hoc centres	Homes, community centers, health centers	N/A	N/A	N/A	N/A
Annual cost / child (US\$)	181	302	N/A	300	N/A	110	N/A

^{*} Children living in districts with: i) poverty rates above 50%; ii) chronic malnutriton above 30%; iii) Juntos CCT operating; iv) more than 50% of population living in rural area

^{**} As reported by programs

[^] Health activities such as screening for diarrhea and pneumonia are extended to children 25-60 months

A2.2 Program characteristics

Country	Brazil	Ecuador	Panama	Peru	Jamaica	Nicaragua	Bolivia
Program	Primera Infancia Melhor (PIM)	Creciendo con nuestros hijos (CNH)	Atención Integral de la Niñez en la Comunidad (AIN-C)	Cuna Mas	Home-Visit Program	Programa de Acompañamiento a la Política de Primera Infancia (PAIPPI)	Consejo de Salud Rural Andino – Home Visit Program (CSRA)
Delivery	home visits	home visits and groups	home visits and groups	home visits	home visits	home visits	
Families per visitor	25	35	10	11	16-20 families in home visits	25	90
Operating schedule (months per year)	12	12	12	12	11	11	11
Frequency	Weekly	weekly	monthly	weekly	weekly or 1 visit/2 weeks	Children 0 – 3 years old: every 15 days Children 4 – 6 years: every 2 months	prenatal-12 mo.: every 15 days 13- 24 mo.: monthly visits
Duration of visit/session	45 minutes	4 hours session 1 hour home visit	45-60 min	1 hour	30 – 45 minutes	60 minutes	30 minutes
Content	Activities that encourage caregiver to play with the child and build toys from basic materials	Support for childrearing	Breastfeeding, diverse diet and nutrition	Activities that encourage caregiver to play with the child and build toys from basic materials	Activities that encourage caregiver to play with the child and be kind with child	encourage that	Breastfeeding, diverse diet and nutrition

A2.3 Home visitors

Country	Brasil	Ecuador	Panama	Peru	Jamaica	Nicaragua	Bolivia
Program	Primera Infancia Melhor (PIM)	Creciendo con nuestros hijos (CNH)	Atención Integral de la Niñez en la Comunidad (AIN-C)	Cuna Mas	Home-Visit Program	Programa de Acompañamiento a la Política de Primera Infancia (PAIPPI)	Consejo de Salud Rural Andino – Home Visit Program (CSRA)
Staff *	2,733	6,055	755	5,000		3,000	
Years of education	12	13	5	11			
Salary (US.\$/month)	Minimum salary **	370	50 (incentive)	150 (stipend)		40 (stipend)	
Profile	Visitors: at least high school (not a requiremen t) + 60 hours of training (more if no high school degree).	Community workers: high school degree with focus in teaching/univers ity + 1 year of experience with children	Literacy and Spanish proficient	Literate men/women with at least primary complete, knowledge of the mother tongue of children of the community, minimum age of 21 years and experience in community work with families	Most have completed secondary or some secondary education. Some have gone on to do additional 1-year practical nursing program. In the most recent program (clinic-based program) the visitors were community health aids. All visitors receive additional training in early childhood development, early stimulation, home visiting techniques, and relationship building.	Completed high school, and very few have completed technical or university studies. Some visitors are pre-school teachers. Visitors receive initial training from the municipal technical supervisor in early childhood development and visit methodology, from two days to one week.	All visitors are professionals in the fields of health, nutrition and medicine; most have previous experience as community health workers. All received extensive training in maternal and infant health and nutrition, social work, theater, and participatory education methods.

^{*} Staff includes personnel in charge of visits or groups sessions and supervisors (when data is available)

** The exchange rate used was from 31 December, 2011: 1.86 reais per US dollar.

X. Appendix 3: Suggestions to improve the Checklist Instrument

Below are suggestions to improve the checklist instrument in specifics items listed:

Actividades y metodología

11. La manera como la educadora explicó el objetivo de las actividades (lo que el niño debe lograr) fue:	Buena	Regular	Insuficiente	No explicó el objetivo				
<u>Suggestions</u> : This question may need to be clarified or made more specific. Most home visitors are very good at explaining to the mother how to do the activity, but few home visitors consistently explain why the activity is important (i.e. this activity "helps child recognize patterns,") and how it relates to the child's particular stage of development (to be sure, this requires a solid understanding of child development, which all home visitors SHOULD have, although in practice not all have the education/training necessary to explain these concepts to the mother/caregiver.								
12. La manera como la educadora modeló las actividades para la cuidadora fue:	Buena	Regular	Insuficiente	No las modeló				
<u>Suggestions</u> In practice, it can be hard of activities, as most activities are very			" and "adequate"	demonstration				
17. ¿La educadora habló sobre temas no relacionados a los objetivos de la visita con la cuidadora u otros miembros del hogar?	No, nunca	Muy poco	Sí, en algunos momentos	Sí, mucho (demasiad)				
Suggestions: This item could probably be eliminated, there was next to no variation (all home visitors except for one scored 4 ("never").								

Relación entre la educadora y la cuidadora

20. ¿La educadora preguntó a la cuidadora su opinión?	Sí, la mayor parte del tiempo	Sí, parte del tiempo	Casi nunca	Nunca				
Suggestions This item does not necessarily accurately reflect the quality of participation. Home								

<u>Suggestions</u> This item does not necessarily accurately reflect the quality of participation. Home visitors will ask if the mother "has any questions/comments," but mothers most often reply "no," and the visit moves on, the home visitor does not make any additional effort to encourage the mother to voice her opinions/reflections. I would recommend adding an additional item that documents the quality of the participation – that is, if the home visitor actually was able to engage in a dialogue with the mother, or if the visit was entirely one-sided (home visitor talking, mother listening). This is essentially what we have in question 30, but I would recommend including one that applies just to the mother and one for the child.

Relación entre la educadora y el niño

27. ¿En general la relación entre la educadora y el niño fue de calidez, comprensión, y cooperación?	Sí, la mayor parte del tiempo	Sí, parte del tiempo	Casi nunca	Nunca
---	-------------------------------	----------------------------	---------------	-------

<u>Suggestions</u> As mentioned, the interpretation of scores is not necessarily standardized, since a score of 3 or "some of the time" on item 18 – 27 is more worrisome than a score of 3 or "adequate" on items 13 and 14, for example.

Particinación

Participacion								
29. ¿Participó la cuidadora activamente a lo largo de la visita?	Sí, la mayor parte del tiempo	Sí, parte del tiempo	Casi nunca	Nunca				
<u>Suggestions</u> Many home visitors do a good job getting the mother to participate actively in the activities with the child (giving her time to do the activities alone with the child), but very few home visitors give orientation or feedback in a way that encourages the mother to speak up. Thus, it might be good to separate, one item that measures mother's active participation in the hands-on activities, and one item that measures mother's participation in the orientation/counseling part of the visit.								
30. ¿Cómo calificaría la actitud de la educadora durante la visita?	Hizo mucho esfuerzo para provocar la participación y promovió la confianza	Hizo esfuerzo adecuado para provocar la participación y promovió la confianza	No promovió suficiente la participación y confianza	Actuaba de manera muy dominante				
Suggestions Would be helpf	•		visitor's effort	to promote				
mother/caregiver's participation versus effort to promote child's participation.								